







THE ENERGY HOUSE HOLDING COMPANY ANNUAL REPORT 2016





H.H. SHEIKH SABAH AL AHMAD AL JABER AL SABAH

THE AMIR OF THE STATE OF KUWAIT





H.H. SHEIKH NAWAF AL AHMAD AL JABER AL SABAH

THE CROWN PRINCE





TABLE OF CONTENT	PAGE
ABOUT THE ENERGY HOUSE	5 – 9
BOARD OF DIRECTORS AND BOARD COMMITTEES	10
CHAIRMAN'S MESSAGE	11– 12
MANAGEMENT REPORT	13– 19
SHARIA'A REPORT	20
AUDIT REPORT	21
CONSOLIDATED FINANCIAL STATEMENTS	23 - 47





ABOUT THE ENERGY HOUSE

Company Information

The Energy House Holding Company K.S.C.P. ("Energy House" or "Company") is a Kuwaiti shareholding company listed on the Kuwaiti Stock Exchange specialized in the field of investments in medium-sized entities in the Energy Sector. Development Enterprises Holding Co. K.S.C. (Closed) ("DEH") (fully owned by Kuwait Finance House) is the parent company by virtue of its acquisition in August 2012 and holding 95.77% equity interest in the Company. Energy House spearheads DEH's objectives in the strategically important and fast growing energy business sector.

The ultimate parent company, Kuwait Finance House ("KFH") being a leading Islamic bank listed on the Kuwait Stock Exchange is one of the largest financial institutions in the region with diversified investments that have contributed to the country's development and maintained regional and international alliances.

Our Business

Energy House is a Sharia compliant investment holding company, playing an active investor role into the medium to long-term holding horizons. The company adheres to a clear investment philosophy with defined geographical scope and planned financial targets.



>

ABOUT THE ENERGY HOUSE

With its clearly defined strategy, the company continues to harness and develop its portfolio to maximize synergies and opportunities, to strengthen its capabilities as part of its ongoing efforts to become the leading energy investment company in the region. The company has managed to acquire controlling stake in number of energy companies in the services sector with operations spreading over different regions.

Corporate Statements

Vision

Regional leader and most trusted Sharia compliant investment holding company in energy sector.

Mission

Capitalize on our regional and global experience to develop, acquire and manage investments in Energy Sector that have potential for value creation, growth, and optimum risk exposure to enhance our stakeholders' interest.

Shared Values

We adhere to a clear set of values, which involves creating economic value by addressing society's needs and challenges, that will drive our operating principles, business ambitions and the way we are working to achieve economic success.





ABOUT THE ENERGY HOUSE

Shareholding Structure



Kuwait Finance House

100%



Development Enterprises Holding Company K.S.C.C.

95.773%



Traded on Kuwait Stock Exchange

4.227%







ABOUT THE ENERGY HOUSE

Corporate Structure

E&P



Kuwait Energy Company

Jersey Holding: 12.40%

GTL technology



Synfuels International

USA

Holding: 23.81%

oil field services



Saudi Makamin Company Oil & Gas Services

Saudi Arabia Holding: 10% mud logging services



Oil Field Instrumentation (India)

Limited

India Holding 12.90%

EPC



Khalifa Daii El-Dabbous & Brothers

Kuwait Holding 90%

EPC



Higleig Petroleum Services & Investment Co.

Sudan Holding 64.25% well intervention



شركة بيت الطباقة القابضة. The Energy House Holding Co.

Nordic Well Services

UAE

Holding 92.50%

E&P

Kerogen Al-Taqa Fund L.P.

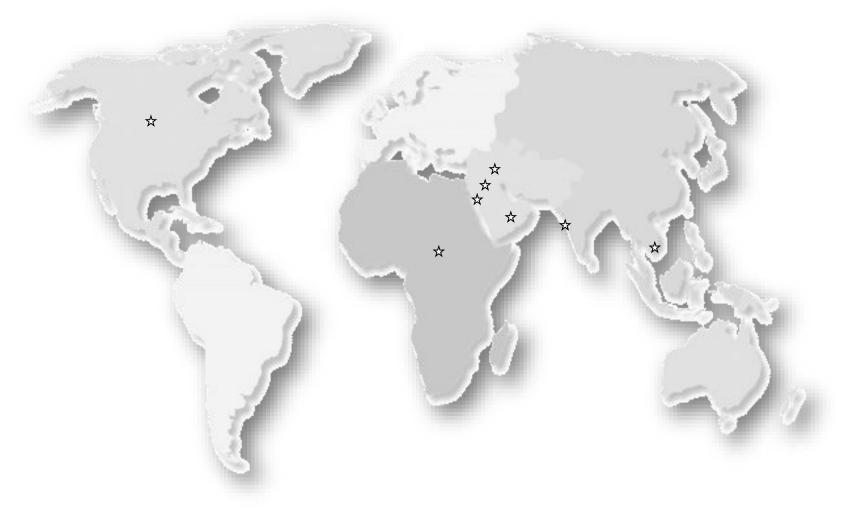
Cayman Islands





ABOUT THE ENERGY HOUSE

Geographical Presence and Investment Distribution







Board of Directors and Board Committees

Board o	of Directors
---------	--------------

Ahmed Al Sumait – Chairman

Bader Al-Zamami – Vice Chairman

Yousef Al-Qabandi– Board Member

Tareq Al Wazzan – Board Member

Abdulrahman Al-Barjas – Board Member

Risk Committee

Yousef K. Al-Qabandi – Chairman

Bader Al-Zamami – Committee Member

Tareq Al Wazzan – Committee Member

Audit Committee

Bader Al-Zamami — Chairman Yousef Al-Qabandi — Committee Member Abdulrahman Al-Barjas — Committee Member

Nominations and Remuneration Committee

Ahmed Al Sumait - Chairman

Bader Al-Zamami – Committee Member

Tareq Al Wazzan – Committee Member





CHAIRMAN'S MESSAGE

Chairman's Message

In the name of Allah the most compassionate, the most merciful,

Thanks be to Allah the Lord of all beings, and prayer and peace be upon the most prominent messenger,

Honorable Shareholders of The Energy House Holding Company, I welcome and thank you for attending to present a general overview on the market outlook along with the Company's performance in 2016.

We are pleased to present to you the Ninth annual report of The Energy House Holding Company K.S.C.P ("Energy House"). which reviews the main developments and achievements of the Company during the year 2016.

Energy House is supported by a strong ownership structure. The primary shareholder is Development Enterprises Holding Co. K.S.C. (Closed) ("DEH"), which is a 100% owned subsidiary of Kuwait Finance House ("KFH").

Energy House has long-term investments in the energy sector with a focus on Upstream Services, Engineering Procurement and Contracting (EPC), and Exploration and Production (E&P) assets in the MENA/GCC region.

Capital markets in the GCC experienced weak performance at the end of 2016 for the third year in a row making it an exceptional year to all GCC countries, as the region is facing economic situations that were never before resulted from the sharp decline in oil prices since the global financial crisis which prompted the reservation in more investments in the region. This has also resulted in changing spending policies by the GCC governments and finding alternative solutions to overcome the deficit in the budget. This has also significant impact on the oil sector as financial pressures on declining oil revenue has imposed GCC governments to optimize spending and execute financial and economic reforms for longer periods. This decrease has resulted to decrease in revenue of all companies relating to oil services and their related margins.



>

CHAIRMAN'S MESSAGE

Global investments in the oil and gas sector are closely interlinked with oil prices. Some MENA countries including Saudi Arabia, Iran, UAE and Kuwait announced that they would go ahead with investment plans despite low oil prices and financial pressures on declining oil revenue. The financing projects have become more challenging. Standard and Poor Global Ratings (S&P) has indicated that credit worthiness in the MENA region has deteriorated with average sovereign ratings of 'BBB' in 2016. However, S&P has affirmed 'AA/A-1+' long term and short term foreign and local currency sovereign credit ratings on Kuwait in early 2017. The outlook is stable.

The financial statements of Energy House for 2016 is represented by taking necessary precautions and prudent steps in impairments that contributed in strengthening the statement of financial position and enhancing the Company's position as well as reflecting its market value. However, this has an impact on the income statement by recording net losses attributable to shareholders of the Company in the amount of KD 19.9 Million (loss per share of 26.66 fils).

mainly non-cash. The total assets of the Company has reduced marginally by 25.65% to KD 51.17 Million. The net assets of the Company is KD 32.64 Million, which translates in a book value of 43.52 fils per share.

Energy House will continue with its primary objective of improving investment and investor's value in 2017. We have been fair in considering impairments in investments where we are exposed to changes in oil price, although in a majority of the investments, the effect has been contained.

It is also important to highlight the concerted efforts of the Company to grow and to improve the efficient conduct of its business. The Company is business focused in EPC Contracting, Upstream Services and Exploration and Production (E&P). The Energy House objective is to divest from certain existing investments and remain invested in companies which are well-integrated, efficiently operated and yielding positive cash flows.





CHAIRMAN'S MESSAGE

In conclusion, I would like to extend my thanks, deep appreciation and gratitude to the members of the Board of Directors, Sharia Advisor, the Executive Management for their support and efforts, employees of the Company for their hard work and to all of the shareholders of The Energy House Holding Company, who have shown confidence and continued support to our initiatives that seek to achieve the best results and continuous progress.

May Allah's peace, blessings and mercy be upon you.

Ahmed Issa Al-Sumait

Chairman





MANAGEMENT REPORT

Management Report

The management report reflects the Company's performance during the fiscal year 2016 and the financial position as at 31 December 2016. The analysis is based on the audited financial statements for the fiscal year 2016.

The main focus during the year under review was to maintain portfolio quality and gradual strengthening of the Company's existing investment portfolio. Keeping in view the primary objective of improving investment and investor's value, the company exercised its best efforts in protecting the same.

The world had observed oil price decline with great speed and magnitude in 2016, which resulted a significant financial strains.

We have been fair and prudent in considering impairments on investments where we are exposed to change in oil price, although due to stability in oil price in second half of 2016, the impact has been contained.

The Energy House's result for 2016 reflects losses of KD 19.99 Million attributable to its shareholders. The company is striving to divest from underperforming entities and further utilize the proceeds in investing in cash generating entities in the energy sector.





MANAGEMENT REPORT

Financial Indicators

	2016 KD M	2015 KD M
Revenue	13.108	16.134
Cost of revenue	(18.404)	(14.114)
Gross profit	(5.296)	2.020
Other income	5.228	1.933
Other expenses	(20.973)	(11.533)
Net loss	(21.041)	(7.580)
Net loss attributable to shareholders of the Company	(19.993)	(7.910)
Total assets	51.169	68.823
Shareholders' equity	32.638	53.420
Loss per share (Fils)	(26.66)	(10.55)

The provision for Board of Directors' remunerations amounted to KD 25 thousand for the year 2016.

The above results are attributable to Shareholders of the Energy House and includes the Company's shares in operating profits and losses of its subsidiaries and associates.





MANAGEMENT REPORT

Gross profit

The decrease in revenue by 19% is against significant increase in cost of revenue which is mainly due to the delay in projects and operating losses at subsidiaries' level in Kuwait and Sudan which has decreased the overall gross profit.





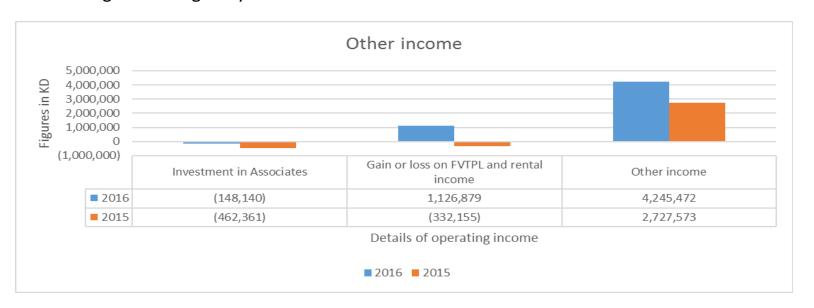


MANAGEMENT REPORT

Other income

Other income amounted to KD 5.228 million for the year 2016 (comparing to KD 1.993 million for the year 2015). Other income mainly represents gains from sale of equipment, unrealized gains on financial assets at fair value through profit or loss (FVTPL), foreign currency translation gains, rental income of investment property and hyperinflation gains.

Other income of the year 2015 were less due to lesser foreign currency translation gains as well as unrealized losses of investments at fair value through profit or loss comparing to the significant unrealized gains during the year 2016.





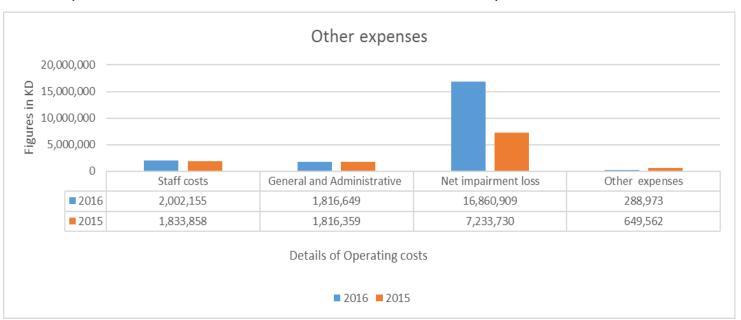


MANAGEMENT REPORT

Other expenses

Other expenses amounted to KD 20.969 million for the year 2016 (comparing to KD 11.533 million for the year 2015). Other expenses represent employees costs amounting to KD 2 million, General and Administrative expenses amounting to KD 1.8 million in addition to impairment losses of KD 16.861 million.

However, other expenses is considered very high as compared to the previous year which is mainly due to the impairment losses of KD 16.861 million in 2016 as compared to KD 7.234 million in 2015.







MANAGEMENT REPORT

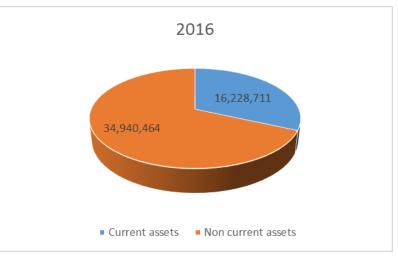
Total assets

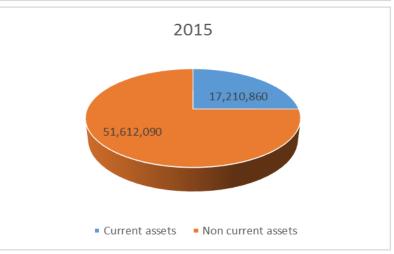
Total assets amounted to KD 51.169 million (comparing to KD 68.823 million for the year 2015). This mainly represents available for sale investments of KD 14.3 million representing Kuwait Energy.

Kuwait Energy is one of the large independent exploration and production (E&P) operating from the Middle East with superior access to significant Middle Eastern asset opportunities. Makamin is a Saudi based integrated oil and gas services company.

Due to steep decline in oil price and based on future cash flow projections, impairments of KD 9.4 Million and KD 2.5 Million were considered during the year on Kuwait Energy and Makamin, respectively.

The following chart demonstrates total assets of the Company as per the consolidated statement of financial position.





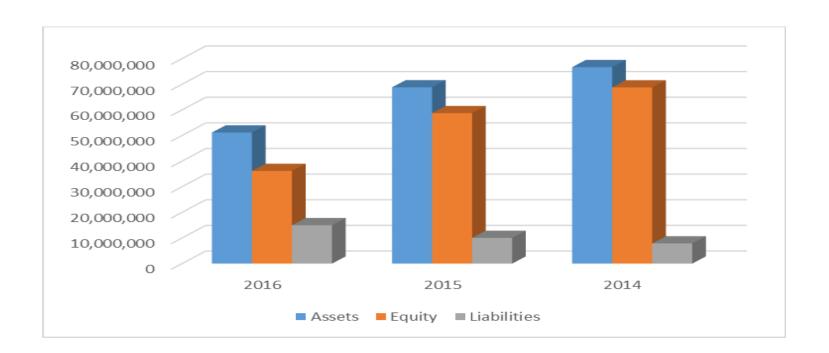




MANAGEMENT REPORT

Shareholders' equity and liabilities

Total equity amounted to KD 36.174 million (comparing to KD 58.756 million in 2015) which represents 70.7% (comparing to 85.4% in 2015) of total assets. In addition, liabilities increased during the year 2016 due to Murabaha of KD 4.7 million obtained to support the capital expenditures and cover the operating losses of the subsidiaries' projects.







SHARIA'A REPORT

التاريخ: 05 فبراير 2017

المحترمين

السادة / مساهمي شركة بيت الطاقة القابضة شركة مساهمة كويتية عامة

تحية طيبة وبعد ،،،

الموضوع: تقرير هيئة الفتوى والرقابة الشرعية

بعد اطلاع الهيئة على البيانات المالية والتقرير المقدم من شركة بيت الطاقة القابضة، وبناء على تقرير المراقب الشرعي، فإن الهيئة تقر بأن أنشطة وأعمال الشركة خلال السنة المالية المنتهية في 31 ديسمبر 2016 موافقة لأحكام الشريعة الإسلامية.

التوقيع	أعضاء الهيئة
- FI	1-د. أنور شعيب عبدالسلام
	2- د. مبارك جزاء الحربي
	3- د. عصام عبدالرحيم حسن





AUDIT REPORT









KPMG Safi Al-Mutawa & Partners Al Hamra Tower, 25th Floor Abdulaziz Al Saqr Street P.O. Box 24, Safat 13001 State of Kuwait Tel: + 965 2228 7000

Tel: + 965 2228 7000 Fax + 965 2228 7444 محاسيون قاترنيون – مستشارون ماليون تليفون: 40 40 2029 (365) - فاكس: 36 36 2249 (365) صب: 17445 المخلدية – الرمز البريدي 72455 الكويت WWW.BOUBTAHAUDIT.COM

Independent Auditors' Report

The Shareholders
The Energy House Holding Company K.S.C.P.
State of Kuwait

Report on the Audit of the Consolidated Financial Statements

Opinion

We have audited the consolidated financial statements of The Energy House Holding Company K.S.C.P. ("the Company") and subsidiaries ("the Group"), which comprise the consolidated statement of financial position as at 31 December 2016, the consolidated statements of profit or loss, comprehensive income, cash flows and changes in equity for the year then ended, and notes, comprising a summary of significant accounting policies and other explanatory information.

In our opinion, the accompanying consolidated financial statements present fairly, in all material respects, the consolidated financial position of the Group as at 31 December 2016, and its consolidated financial performance and its consolidated cash flows for the year then ended in accordance with International Financial Reporting Standards ("IFRS").

Basis for Opinion

We conducted our audit in accordance with International Standards on Auditing ("ISA"). Our responsibilities under those standards are further described in the Auditors' Responsibilities for the Audit of the Consolidated Financial Statements section of our report. We are independent of the Group in accordance with International Ethics Standards Board for Accountants Code of Ethics for Professional Accountants ("the IESBA Code") and we have fulfilled our other ethical responsibilities in accordance with the IESBA Code. We believe that the audit evidence we have obtained is sufficient and appropriate to provide a basis for our opinion.

Key Audit Matters

Key audit matters are those matters that, in our professional judgment, were of most significance in our audit of the consolidated financial statements of the current year. These matters were addressed in the context of our audit of the consolidated financial statements as a whole, and in forming our opinion thereon, and we do not provide a separate opinion on these matters. For each matters below, our description of how our audit addressed the matter is provided in that context.

Fair valuation of unquoted investments

The fair value of unquoted investments is determined by the Group through application of valuation techniques which involved the exercise of significant judgment by the Group and use of assumptions and estimates. Due to the significance of unquoted investments and the related estimation uncertainty, this is considered as a key audit matter. Estimation uncertainty is particularly high for those instruments where significant valuation inputs are unobservable (refer notes 7 and 8 of the consolidated financial statements).

Our audit procedures included evaluating the methodologies, inputs and assumptions used by the Group in determining fair values. We used our own valuation specialists to assist us in evaluating the valuation techniques, assumptions and methodologies used by the Group, in particular, those relating to the cash flow projections, growth rates, terminal values and discount rates and reperformed an independent valuation assessment, considering alternative methods available and sensitivities to key factors.

Recoverability of a component of property and equipment, together with associated goodwill balance

There is a risk of recoverability of the Group's goodwill balance and carrying value of rig equipment, which forms part of the same cash generating unit, due to subdued daily rig rates and reduction in volume of business with a key client. Due to the inherent uncertainty involved in forecasting and discounting future cash flows associated with the cash generating unit, which are the basis of the assessment of recoverability, this is one of the key judgmental area our audit is concentrated on (refer notes 4, 5 and 18 of the consolidated financial statements).

Our audit procedures included testing of the Group's forecasting procedures and the principles and integrity of the discounted cash flow models. We used our own valuation specialists to assist us in evaluating the assumptions and methodologies used by the Group, in particular, those relating to forecast revenue growth and profit margin. We compared the Group's assumptions to latest independent estimates. This included consideration of future cash flows and discount rates for reasonableness by reference to publicly available market data and comparison of future cost estimates with actual cost levels and budgets.

Hyperinflation adjustment

We have considered hyperinflation adjustments accounted in respect of a subsidiary of the Group operating in Sudan, since 2013, in accordance with consumer price index stated by International Monetary Fund as an hyperinflationary economy, as a key audit matter due to the complex calculations and disclosures involved in re-statement of financial statements to conform to the requirements of International Accounting Standard ("IAS") 29, Financial Reporting in Hyperinflationary Economies (refer note 23 of the consolidated financial statements)

Our audit procedures included understanding and confirming the working provided by the management by verifying the Consumer Price Index ("CPI") rate provided by the Central Bank of Sudan and tested the inflation rate based on average quarterly changes in CPI comparing to the base year.

We also assessed whether the relevant disclosures are appropriately reflected in the consolidated financial statements.





AUDIT REPORT









Hyperinflation adjustment

We have considered hyperinflation adjustments accounted in respect of a subsidiary of the Group operating in Sudan, since 2013 in accordance with consumer price index stated by International Monetary Fund ('IMF') as an hyperinflationary economy, as a key audit matter due to the complex calculations and disclosures involved in re-statement of financial statements to conform to the requirements of *International Accounting Standard ('IAS') 29 – Financial Reporting in Hyperinflationary Economies* (refer note 23 of the consolidated financial statements).

Our audit procedures included understanding and confirming the working provided by the management by verifying the Consumer Price Index ('CPI') rate provided by the Central Bank of Sudan ('CBOS') and tested the inflation rate based on average quarterly changes in CPI comparing to the base year. We also assessed whether the relevant disclosures are appropriately reflected in the consolidated financial statements.

Other information

Management is responsible for the other information. The other information comprises the information included in the Group's annual report, other than the consolidated financial statements and our auditors' report thereon. Prior to the date of this auditor's report, we obtained the Board of Directors report which forms part of the annual report and the remaining sections of the annual report are expected to be made available to us after that date.

Our opinion on the consolidated financial statements does not cover the other information and we do not express any form of assurance conclusion thereon.

In connection with our audit of the consolidated financial statements, our responsibility is to read the other information identified above and, in doing so, consider whether the other information is materially inconsistent with the consolidated financial statements or our knowledge obtained in the audit, or otherwise appears to be materially misstated.

If, based on the work we have performed on the other information that we have obtained prior to the date of this auditor's report, we conclude that there is a material misstatement of this other information, we are required to report that fact. We have nothing to report in this regard.

Responsibilities of Management and Those Charged with Governance for the Consolidated Financial Statements

Management is responsible for the preparation and fair presentation of the consolidated financial statements in accordance with IFRS, and for such internal control as management determines is necessary to enable the preparation of consolidated financial statements that are free from material misstatement, whether due to fraud or error.

In preparing the consolidated financial statements, management is responsible for assessing the Group's ability to continue as a going concern, disclosing as applicable matters related to going concern and using the going concern basis of accounting unless management either intends to liquidate the Group's or to cease operations, or has no realistic alternative but to do so.

Those charged with governance are responsible for overseeing the Group's financial reporting process.

Auditors' Responsibilities for the Audit of the Consolidated Financial Statements

Our objectives are to obtain reasonable assurance about whether the consolidated financial statements as a whole are free from material misstatement, whether due to fraud or error, and to issue an auditors' report that includes our opinion. Reasonable assurance is a high level of assurance, but is not a guarantee that an audit conducted in accordance with ISA will always detect a material misstatement when it exists. Misstatements can arise from fraud or error and are considered material if, individually or in the aggregate, they could reasonably be expected to influence the economic decisions of users taken on the basis of these consolidated financial statements.

As part of an audit in accordance with ISA, we exercise professional judgment and maintain professional skepticism throughout the audit. We also:

- Identify and assess the risks of material misstatement of the consolidated financial statements, whether
 due to fraud or error, design and perform audit procedures responsive to those risks, and obtain audit
 evidence that is sufficient and appropriate to provide a basis for our opinion. The risk of not detecting
 a material misstatement resulting from fraud is higher than for one resulting from error, as fraud may
 involve collusion, forgery, intentional omissions, misrepresentations, or the override of internal control.
- Obtain an understanding of internal control relevant to the audit in order to design audit procedures that
 are appropriate in the circumstances, but not for the purpose of expressing an opinion on the
 effectiveness of the Group's internal control.
- Evaluate the appropriateness of accounting policies used and the reasonableness of accounting estimates and related disclosures made by management.
- Conclude on the appropriateness of management's use of the going concern basis of accounting and, based on the audit evidence obtained, whether a material uncertainty exists related to events or conditions that may cast significant doubt on the Group's ability to continue as a going concern. If we conclude that a material uncertainty exists, we are required to draw attention in our auditors' report to the related disclosures in the consolidated financial statements or, if such disclosures are inadequate, to modify our opinion. Our conclusions are based on the audit evidence obtained up to the date of our auditors' report. However, future events or conditions may cause the Group to cease to continue as a going concern.
- Evaluate the overall presentation, structure and content of the consolidated financial statements, including the disclosures, and whether the consolidated financial statements represent the underlying transactions and events in a manner that achieves fair presentation.





AUDIT REPORT





 Obtain sufficient appropriate audit evidence regarding the financial information of the entities or business activities within the Group to express an opinion on the consolidated financial statements. We are responsible for the direction, supervision and performance of the Group audit. We remain solely responsible for our audit opinion.

We communicate with those charged with governance regarding, among other matters, the planned scope and timing of the audit and significant audit findings, including any significant deficiencies in internal control that we identify during our audit.

We also provide those charged with governance with a statement that we have complied with relevant ethical requirements regarding independence, and communicate with them all relationships and other matters that may reasonably be thought to bear on our independence, and where applicable, related safeguards.

From the matters communicated with those charged with governance, we determine those matters that were of most significance in the audit of the consolidated financial statements of the current period and are therefore the key audit matters. We describe these matters in our auditors' report unless law or regulation precludes public disclosure about the matter or when, in extremely rare circumstances, we determine that a matter should not be communicated in our report because the adverse consequences of doing so would reasonably be expected to outweigh the public interest benefits of such communication.

Report on Other Legal and Regulatory Requirements

We further report that we have obtained the information and explanations that we required for the purpose of our audit and consolidated financial statements include the information required by the Companies Law No. 1 of 2016 and its Executive Regulations and the Company's Memorandum of Incorporation and Articles of Association. In our opinion, proper books of account have been kept by the Company, an inventory count was carried out in accordance with recognized procedures and the accounting information given in the board of directors' report agrees with the books of accounts of the Company. We have not become aware of any violations of the provisions of the Companies Law No. 1 of 2016 and its Executive Regulations or of the Company's Memorandum of Incorporation and Articles of Association during the year ended 31 December 2016 that might have had a material effect on the business of the Group or on its consolidated financial position.

Sáfi A. Al-Mutawa License No 138 "A" of KPMG Safi Al-Mutawa & Partners Member firm of KPMG International

Yahia Abdullah Al-Foudari & Partners Chartered Accountant Category (A), No. 83 Member of Kuwait Association of Accountants and Auditors Member of if it

Kuwait: 8 February 2017





CONSOLIDATED FINANCIAL STATEMENTS

THE ENERGY HOUSE HOLDING COMPANY K.S.C.P. AND SUBSIDIARIES

Consolidated statement of financial position

for the year ended 31 December 2016

		31 December	31 December
	Notes	2016 KD	2015 KD
ASSETS			
Non-current assets			
Property and equipment			
Intangible assets and goodwill	4	7,065,417	10,219,471
Investment property	5	-	16,600
Investment in associates	6	3,736,749	5,652,030
Financial assets available for sale	7	1,762,855	2,489,024
	8	14,346,212	26,255,417
Financial assets at fair value through profit or loss Other assets	9	7,964,538	6,783,834
Other assets	_	64,693	195,714
	1100	34,940,464	51,612,090
Current assets			
Inventories		1,473,369	1,580,114
Accounts receivable and other assets	10	9,438,724	10,521,846
Bank balances, cash and term deposits	11	5,316,618	5,108,900
	8.	16,228,711	17,210,860
Total assets	_	51,169,175	68,822,950
EQUITY			
Share capital	12	75,000,000	75,000,000
Share premium	12	193,550	193,550
Statutory reserve	12	472,723	472,723
Voluntary reserve	12	314,957	314,957
Other reserves	12	(812,986)	
Foreign currency translation reserve	12	(823,653)	(812,986)
Fair value reserve		46,112	(564,724)
Accumulated losses		(41,752,960)	20,931
Equity attributable to shareholders of the Company	-		(21,204,371)
Non-controlling interests	13	32,637,743	53,420,080
Total equity	13 _	3,535,988	5,336,181
total equity	- E	36,173,731	58,756,261
LIABILITIES			
Non-current liability			
Provision for staff indemnity	3 <u>4-</u>	660,870	565,802
Current liabilities	_	660,870	565,802
Accounts payable and other liabilities	7.4	0.000.000	272727220
Aurabaha payables	14	8,072,920	7,942,570
viurabana payables	15	6,261,654	1,558,317
	_	14,334,574	9,500,887
Total liabilities		14,995,444	10,066,689
Total equity and liabilities		51,169,175	68,822,950

Ahmed Issa Al-Sumait

Bader Khaled Al-Zamami'

The accompanying notes set out on pages 11 to 53 form an integral part of these consolidated financial statements.

THE ENERGY HOUSE HOLDING COMPANY K.S.C.P. AND SUBSIDIARIES

Consolidated statement of profit or loss

for the year ended 31 December 2016

	Notes	2016 KD	2015 KD
Revenue			
Contract revenue		9,350,047	13,483,117
Rendering of services		3,757,972	2,651,222
		13,108,019	16,134,339
Cost of revenue			10,134,339
Contract costs		(15,234,551)	(11,786,119)
Cost of rendering of services		(3,169,819)	,
CONTROL CONTRO		(18,404,370)	(2,328,248)
		(10,404,370)	(14,114,367)
Gross profit		(E 206 251)	2.010.070
Other income	17	(5,296,351) 435,124	2,019,972
Unrealised gain / (loss) on financial assets at fair value through profit or loss	9		723,498
Realised loss on sale of financial assets at fair value through profit or loss	9	1,036,138	(490,149)
Rental income from investment property	6	(3,635)	157.004
Staff costs	U	94,376	157,994
General and administrative expenses		(2,002,155)	(1,833,858)
Net impairment loss	18	(1,816,649)	(1,816,359)
Foreign exchange gain	19	(16,860,909)	(7,233,730)
Amortization of intangible assets	5	3,503,814	1,270,139
Operating loss	3		(90,030)
Finance costs		(20,910,247)	(7,292,523)
Finance income		(122,867)	(35,967)
Share of results from associates	~	13,735	26,011
Monetary gain from hyperinflation	7 23	(148,140)	(462,361)
Loss for the year before taxation and Board of Directors'	23	292,799	707,925
remuneration			
Taxation on foreign operations		(20,874,720)	(7,056,915)
loss for the year before Denil CD:		(141,106)	(523,565)
Loss for the year before Board of Directors' remuneration		(21,015,826)	(7,580,480)
Board of Directors' remuneration		(25,000)	
Net loss for the year		(21,040,826)	(7,580,480)
Attributable to:		(21,040,020)	(7,380,480)
Shareholders of the Company		(10 002 222)	(7.010.404)
Non-controlling interests	13	(19,993,323)	(7,910,436)
	13	(1,047,503)	329,956
Resigned diluted loss per share ettailantable to all and		(21,040,826)	(7,580,480)
Basic and diluted loss per share attributable to shareholders of the Company (fils)	20		
ompany (ma)	20	(26.66)	(10.55)

The accompanying notes set out on pages 11 to 53 form an integral part of these consolidated financial statements.





CONSOLIDATED FINANCIAL STATEMENTS

THE ENERGY HOUSE HOLDING COMPANY K.S.C.P. AND SUBSIDIARIES

Consolidated statement of comprehensive income

for the year ended 31 December 2016

	2016	2015
	KD	KD
Net loss for the year	(21,040,826)	(7,580,480)
Other comprehensive income		
Items that are or may be reclassified subsequently to the consolidated statement of profit or loss		
Share of foreign currency translation reserve of associates Exchange differences arising on translation of foreign	(15,309)	(62,306)
operations	(402,956)	290,405
Change in fair value of financial assets available for sale	39,194	(11,180)
Total items that are or may be reclassified subsequently to		
the consolidated statement of profit or loss	(379,071)	216,919
Total other comprehensive (loss) / income for the year	(379,071)	216,919
Total comprehensive loss for the year	(21,419,897)	(7,363,561)
Attributable to:		
Shareholders of the Company	(20 227 071)	(7.570.204)
Non-controlling interests	(20,227,071) (1,192,826)	(7,579,294)
	(21,419,897)	215,733
	(21,419,897)	(7,363,561)

The accompanying notes set out on pages 11 to 53 form an integral part of these consolidated financial statements.

THE ENERGY HOUSE HOLDING COMPANY K.S.C.P. AND SUBSIDIARIES

Consolidated statement of cash flows

for the year ended 31 December 2016

Cash flavor forms	Notes	2016 KD	2015 KD
Cash flows from operating activities Net loss for the year			120
100 los for the year		(21,040,826)	(7,580,480)
Adjustments for:			
Rental income from investment property	6	(04.270)	/1.55 cc. ii
Share of results from associates	7	(94,376) 148,140	(157,994)
Gain on disposal of property and equipment		(33,956)	462,361
Depreciation and amortization	4 & 5	1,213,032	(257,949)
Net impairment loss	10	16,860,909	1,015,654
Unrealised (gain) / loss on financial assets at fair value through profit or loss	r		7,233,730
Loss on sale of financial assets at fair value through profit or loss	9	(1,036,138)	490,149
Monetary gain from hyperinflation		3,635	-
Taxation	23	(292,799)	(707,925)
Finance costs		141,106	523,565
Provision for staff indemnity		122,867	35,967
on a monarco dana a marana da marana	_	190,138	132,857
Changes in:		(3,818,268)	1,189,935
Inventories		12.22.00	
Accounts receivable and other assets		(332,626)	566,906
Accounts payable and other liabilities		235,121	(1,181,720)
Cash (used in) / generated from operations	_	(10,750)	231,749
Provision for staff indemnity paid		(3,926,523)	806,870
Net cash (used in) / generated from operating activities	_	(98,748) (4,025,271)	(221,455)
	77-	(4,023,271)	585,415
Cash flows from investing activities			
Net movement in restricted bank balances and deposits		195,330	(26,562)
Investment in financial assets available for sale		-	(731,256)
Purchase of investments at fair value through profit or loss	9	(127,273)	(60,486)
Purchase of property and equipment	4	(1,143,050)	(1,802,263)
Proceeds from disposal of property and equipment Dividend income received from an associate		122,442	344,229
Rental income received Rental income received	7	9,605	-
Net cash used in investing activities	6	94,376	157,994
iver cash used in investing activities	_	(848,570)	(2,118,344)
Cash flows from financing activities			
Finance costs paid			
Net movement in murabaha payables		(66,094)	(35,967)
Dividend paid		4,659,443	1,558,317
Net movement in finance lease liabilities		(298,407)	-
Net cash generated from financing activities	_		(74,797)
Effect of foreign currency translation	_	4,294,942	1,447,553
Net change in cash and cash equivalents	-	981,947	(542,993)
Cash and cash equivalents at beginning of the year		403,048	(628, 369)
Cash and cash equivalents at end of the year	11 -	2,662,996	3,291,365
the state of the year	=	3,066,044	2,662,996

The accompanying notes set out on pages 11 to 53 form an integral part of these consolidated financial statements.





CONSOLIDATED FINANCIAL STATEMENTS

THE ENERGY HOUSE HOLDING COMPANY K.S.C.P. AND SUBSIDIARIES

Consolidated statement of changes in equity

for the year ended 31 December 2016

	Share capital KD	Share premium KD	Statutory reserve KD	Voluntary reserve KD	Other reserves KD	Foreign currency translation reserve KD	Fair value reserve KD	Accumulated losses KD	Equity attributable to shareholders of the Company KD	Non- controlling interests KD	Total equity KD
Balance at 1 January 2016	75,000,000	193,550	472,723	314,957	(812,986)	(564,724)	20,931	(21,204,371)	53,420,080	5,336,181	58,756,261
Net loss for the year Other comprehensive loss for the	-	-			•		-	(19,993,323)	(19,993,323)	(1,047,503)	(21,040,826)
year Total comprehensive loss for the		<u>·</u>	:			(258,929)	25,181		(233,748)	(145,323)	(379,071)
year Hyperinflation adjustment (note	-	-		-	-	(258,929)	25,181	(19,993,323)	(20,227,071)	(1,192,826)	(21,419,897)
23) Dividend distributed	-	-		-	-		-	(555,266)	(555,266)	(308,960)	(864,226)
Balance at 31 December 2016	75,000,000	193,550	472,723	314,957	(812,986)	(823,653)	46,112	(41,752,960)	32,637,743	(298,407) 3,535,988	(298,407) 36,173,731
Balance at 1 January 2015	75,000,000	193,550	472,723	314,957	(812,986)	(903,050)	28,115	(11,577,180)	62,716,129	6,075,685	68,791,814
Net loss for the year Other comprehensive income for	•		•		~-	> .	-	(7,910,436)	(7,910,436)	329,956	(7,580,480)
the year	<u>-</u>					338,326	(7,184)		331,142	(114,223)	216,919
Total comprehensive loss for the year Hyperinflation adjustment (note	•	•	•	•	20 -	338,326	(7,184)	(7,910,436)	(7,579,294)	215,733	(7,363,561)
23)	-	-				-		(1,716,755)	(1,716,755)	(955,237)	(2,671,992)
Balance at 31 December 2015	75,000,000	193,550	472,723	314,957	(812,986)	(564,724)	20,931	(21,204,371)	53,420,080	5,336,181	58,756,261

The accompanying notes set out on pages 11 to 53 form an integral part of these consolidated financial statements.





CONSOLIDATED FINANCIAL STATEMENTS

THE ENERGY HOUSE HOLDING COMPANY K.S.C.P. AND SUBSIDIARIES

Notes to the consolidated financial statements for the year ended 31 December 2016

Incorporation and activities

The Energy House Holding Company K.S.C.P. ("the Company") is a Kuwaiti shareholding company registered in the State of Kuwait under commercial registration number 68770 dated 30 July 1996 and its shares are listed on the Boursa Kuwait .

The principal activities of the Company are:

- Ownership of shares of Kuwaiti or foreign shareholding companies or companies with limited liability, or establishing, managing, lending and sponsoring such companies;
- Financing and sponsoring entities in which the Company has an ownership interest of not less than 20%;
- Owning industrial rights such as patents, industrial trademarks, sponsoring foreign companies or any other related industrial rights and leasing such as rights for the benefit of the Company inside or outside the State of Kuwait;
- Owning portables and real-estates to promote its activities in permissible limits according to the law; and
- Utilizing available financial surplus of the Company by investing them in portfolios managed by specialized companies.

The above activities of the Company and its subsidiaries (together "the Group") are organized in business units as explained in note 21.

The Group carries out its activities as per Islamic Shari'ah.

The Company is a subsidiary of Development Enterprise Holding Company K.S.C. (Closed) ("DEH") ("the Parent Company"), which in turn is a subsidiary of Kuwait Finance House K.S.C. ("the Ultimate Parent Company"), a company whose shares are listed on the Boursa Kuwait .

The address of the Company's registered office is Arraya Tower 2, Sharq Area, 25th floor, Kuwait City and the postal address is P.O. Box 21909, Safat 13080, State of Kuwait.

The Annual General Assembly of the Company held on 15 March 2016, approved the following:

- consolidated financial statements of the Group for the year ended 31 December 2015; and
- no dividends for the year ended 31 December 2015.

These consolidated financial statements were approved for issue by the Board of Directors of the Company on 2 February 2017 and are subject to the approval of the Annual General Assembly of the shareholders.

The new Companies Law Number 1 of 2016 was issued on 24 January 2016 and was published in the Official Gazette on 1 February 2016, cancelled the Companies Law Number 25 of 2012, and its amendments. According to Article Number 5, the new Law will be effective retrospectively from 26 of November 2012. The Minister of Commerce has issued the Executive Regulations of Law Number 1 of 2016 (by Ministerial Resolution No 287 of 2016 issued on 12 July 2016) and cancelled the current Executive regulations of Company Law Number 25 of 2012. The new Executive Regulations are effective from 17 July 2016, date of published in Kuwait Gazette. As per Article Number 21 of the new Executive Regulations, all companies have a grace period of 6 months from the date of publication of the Executive Regulation to comply with the new regulations.

THE ENERGY HOUSE HOLDING COMPANY K.S.C.P. AND SUBSIDIARIES

Notes to the consolidated financial statements for the year ended 31 December 2016

2. Basis of preparation and significant accounting policies

The principal accounting policies have been applied consistently by the Group and are consistent with those used in the previous year, with the exception of new accounting policies as set out in note 2 (c).

a) Basis of preparation

The consolidated financial statements are prepared on a historical cost basis as modified for the measurement of the fair value of financial assets at fair value through profit or loss, financial assets available for sale and financial assets / liabilities carried at amortised cost.

These consolidated financial statements are presented in Kuwaiti Dinars ("KD"), which is the Company's functional and presentation currency.

b) Statement of compliance

The consolidated financial statements have been prepared in accordance with the IFRS promulgated by the International Accounting Standards Board ("IASB"), interpretations issued by the International Financial Reporting Committee of the IASB, the relevant provisions of the Companies Law No. 1 of 2016 and its Executive Regulations, the Company's Memorandum of Incorporation and Articles of Association and Ministerial Resolution No. 287 of 2016.

Revised and newly issued IFRS adopted by the Group

The Group has adopted the following revised and newly issued IFRS effective for annual periods beginning on or after 1 January 2016:

Accounting for Acquisitions of Interests in Joint Operations (Amendments to IFRS 11) In response to diversity in practice, particularly in the energy and natural resources sector, over whether IFRS 3 Business Combinations applies when an entity acquires an interest in a joint operation that meets that standard's definition of a business, the IASB has issued Accounting for Acquisitions of Interests in Joint Operations (Amendments to IFRS 11). The amendments require business combination accounting to be applied to acquisitions of interests in a joint operation that constitutes a business.

Clarification of Acceptable Methods of Depreciation and Amortisation (Amendments to IAS 16 and IAS 38)

The amendments to IAS 16 Property, Plant and Equipment explicitly state that revenue-based methods of depreciation cannot be used for property, plant and equipment. This is because such methods reflect factors other than the consumption of economic benefits embodied in the asset.





CONSOLIDATED FINANCIAL STATEMENTS

THE ENERGY HOUSE HOLDING COMPANY K.S.C.P. AND SUBSIDIARIES

Notes to the consolidated financial statements

for the year ended 31 December 2016

2. Basis of preparation and significant accounting policies (continued)

c) Revised and newly issued IFRS adopted by the Group (continued)

The amendments of IAS 38 Intangible Assets introduce a rebuttable presumption that the use of revenue based amortization methods of intangible assets is inappropriate. This presumption can be overcome only when revenue and the consumption of the economic benefits of the intangible assets are 'highly correlated', or when the intangible asset is expressed as measure of revenue.

Equity Method in Separate Financial Statements (Amendments to IAS 27)

The amendments allow the use of the equity method in separate financial statements, and apply to the accounting not only for associates and joint ventures, but also for subsidiaries.

Annual Improvements to IFRSs 2012-2014 Cycle - various standards

This new cycle improvements contains amendments to the following standards:

- IFRS 5 Non-Current Assets Held for Sale and Discontinued Operations Change in method of disposal
- IFRS 7 Financial Instruments: Disclosures Continuing involvement for servicing contracts and Offsetting disclosures in condensed interim financial statements
- IAS 19 Employee Benefits Discount rate in a regional market sharing the same currency
- IAS 34 Interim Financial Reporting Disclosure of information 'elsewhere in the interim financial report'

Investment Entities: Applying the Consolidation Exception (Amendments to IFRS 10, IFRS 12 and IAS 28)

As a result of the amendment, intermediate investment entities are not permitted to be consolidated. So where an investment entity's internal structure uses intermediates, the financial statements will provide less granular information about investment performance i.e. less granular fair values of, and cash flows from, the investments making up the underlying investment portfolio. As such, some simplicity has been achieved, but at the price of accounting that depends on internal structuring. Many will see this as less useful and, as a result, some entities are likely to continue using parallel non-GAAP measures to meet the needs of their investors. The IASB has also clarified that entities conducting 'investment-related services' are those whose main purpose and activities are to provide services that relate to the investment entity parent's activities.

Disclosure Initiative (Amendments to IAS 1)

These narrow-scope amendments are effective for periods beginning on or after 1 January 2016. But the amendments do not require any significant change to current practice. Only by keeping the bigger picture in mind, and avoiding a boilerplate, checklist approach to financial statement disclosures, can preparers achieve the improved reporting sought by these clarifications.

THE ENERGY HOUSE HOLDING COMPANY K.S.C.P. AND SUBSIDIARIES

Notes to the consolidated financial statements

for the year ended 31 December 2016

2. Basis of preparation and significant accounting policies (continued)

The implementation of the above amendments of the standards had no significant financial impact on the consolidated financial statements.

Standards issued but not yet effective

Standards issued but not yet effective up to the date of issuance of the Group's financial statements are listed below. The Group intends to adopt those standards when they become effective.

Disclosure Initiative (Amendments to IAS 7)

IAS 7, Statement of Cash Flows has been amended as part of the IASB's broader disclosure initiative to improve presentation and disclosure in financial statements. The amendments are effective for periods beginning on or after 1 January 2017, with earlier application permitted.

IFRS 15 Revenue from Contracts with Customers

The new standard may have a significant impact on how and when entities can recognise revenue, with new estimates and judgements and the possibility of revenue recognition being accelerated or deferred. The new effective date is 1 January 2018

IFRS 9 Financial Instruments

The impact of the new standard is likely to be most significant for financial institutions. For banks in particular, the effects of adoption – and the effort required to adopt – will be especially great. However, businesses in all sectors will need to identify the impact of IFRS 9. The new standard presents revised guidance on the classification and measurement of financial assets, including a new expected credit loss model for calculating impairment.

Classification and Measurement of Share-based Payment Transactions (Amendments to IFRS 2)

The amendments cover three accounting areas:

- · measurement of cash-settled share-based payments;
- · classification of share-based payments settled net of tax withholdings; and
- accounting for a modification of a share-based payment from cash-settled to equity-settled.

The new requirements could affect the classification and/or measurement of these arrangements and potentially the timing and amount of expense recognised for new and outstanding awards.

IFRS 16 Leases

IFRS 16 eliminates the current dual accounting model for lessees, which distinguishes between on-balance sheet finance leases and off-balance sheet operating leases. Instead, there is a single, on-balance sheet accounting model that is similar to current finance lease accounting. Lessor accounting remains similar to current practice – i.e. lessors continue to classify leases as finance and operating leases. This standard takes effect in January 2019.





CONSOLIDATED FINANCIAL STATEMENTS

THE ENERGY HOUSE HOLDING COMPANY K.S.C.P. AND SUBSIDIARIES

Notes to the consolidated financial statements for the year ended 31 December 2016

Basis of preparation and significant accounting policies (continued)

d) Basis of consolidation

These consolidated financial statements include the financial statements of the Company and its subsidiaries (note 13).

Subsidiaries

Subsidiaries are entities controlled by the Group. The financial statements of subsidiaries are included in the consolidated financial statements from the date that control commences until the date that control ceases.

Inter-company transactions, balances, income and expenses on transactions between Group companies are eliminated. Profits and losses resulting from inter-company transactions that are recognised in assets are also eliminated. Accounting policies of subsidiaries are consistent with the accounting policies adopted by the Group.

Non-controlling interests represent the net assets (excluding goodwill) of consolidated subsidiaries not attributable directly, or indirectly, to the equity holders of the company. Equity and net income attributable to non-controlling interests are shown separately in the consolidated statement of financial position, consolidated statement of profit or loss, consolidated statement of comprehensive income and consolidated statement of changes in equity.

Losses within a subsidiary are attributed to the non-controlling interest even if that results in a deficit balance.

Loss of control

On the loss of control, the Group derecognises the assets and liabilities of the subsidiary, any non-controlling interests and the other components of equity related to the subsidiary. Any surplus or deficit arising on the loss of control is recognised in the consolidated statement of profit or loss. If the Group retains any interest in the previous subsidiary, then such interest is measured at fair value at the date that control is lost. Subsequently it is accounted for as an equity-accounted or as an available for sale financial asset depending on the level of influence retained.

Business combinations

Business combinations are accounted for using the acquisition method as at the acquisition date, which is the date on which control is transferred to the Group. The Group controls an entity when it is exposed to, or has the right to, variable returns from its involvement with the entity and has the ability to affect those returns through its powers over the entity.

The consideration transferred for the acquisition of a subsidiary is the fair values of the assets transferred, the liabilities incurred to the former owners of the acquiree and the equity interests issued by the Group. The consideration transferred includes the fair value of any asset or liability resulting from a contingent consideration arrangement.

THE ENERGY HOUSE HOLDING COMPANY K.S.C.P. AND SUBSIDIARIES

Notes to the consolidated financial statements

for the year ended 31 December 2016

2. Basis of preparation and significant accounting policies (continued)

d) Basis of consolidation (continued)

Identifiable assets acquired and liabilities and contingent liabilities assumed in a business combination are measured initially at their fair values at the acquisition date. The Group measures goodwill at the acquisition date as:

- the fair value of the consideration transferred; plus
- the recognised amount of any non-controlling interests in the acquiree; plus
- if the business combination is achieved in stages, the fair value of the pre-existing equity interest in the acquiree; less
- the net recognised amount (generally fair value) of the identifiable assets acquired and liabilities assumed.

When the excess is negative, a bargain purchase gain is recognised immediately in the consolidated statement of profit or loss.

The consideration transferred does not include amounts related to the settlement of preexisting relationships. Such amounts generally are recognised in the consolidated statement of profit or loss.

Transactions costs, other than those associated with the issue of debt or equity securities, that the Group incurs in connection with a business combination are expensed as incurred. If the business combination is achieved in stages, the acquisition date fair value of the acquirer's previously held equity interest in the acquiree is remeasured to fair value at the acquisition date through the consolidated statement of profit or loss.

Any contingent consideration payable is measured at fair value at the acquisition date. If the contingent consideration is classified as equity, then it is not remeasured and settlement is accounted for within equity. Otherwise, subsequent changes in the fair value of the contingent consideration are recognised in the consolidated statement of profit or loss or in the consolidated statement of comprehensive income.

If share-based payment awards (replacement awards) are required to be exchanged for awards held by the acquiree's employees (acquiree's awards) and relate to past services, then all or a portion of the amount of the acquirer's replacement awards is included in measuring the consideration transferred in the business combination. This determination is based on the market-based value of the replacement awards compared with the market-based value of the acquirer's awards and the extent to which the replacement awards relate to past and/or future service.

Acquisitions of non-controlling interests

The Group recognises any non-controlling interest in the acquiree on an acquisition-by-acquisition basis, either at fair value or at the non-controlling interest's proportionate share of the recognised amounts of acquiree's identifiable net assets. Acquisitions of non-controlling interests are accounted for as transactions with owners in their capacity as owners and therefore no goodwill is recognised as a result. Adjustments to non-controlling interests arising from transactions that do not involve the loss of control are based on a proportionate amount of the net assets of the subsidiary.





CONSOLIDATED FINANCIAL STATEMENTS

THE ENERGY HOUSE HOLDING COMPANY K.S.C.P. AND SUBSIDIARIES

Notes to the consolidated financial statements for the year ended 31 December 2016

Basis of preparation and significant accounting policies (continued)

d) Basis of consolidation (continued)

Investment in associates

Associates are those entities in which the Group has significant influence, but not control, over the financial and operating policies. Significant influence is presumed to exist when the Group holds between 20 and 50 percent of the voting power of another entity.

Investment in an associate is accounted for using the equity method and is recognised initially at cost. The cost of the investment includes transactions costs.

The consolidated financial statements include the Group's share of the profit or loss and other comprehensive income from the date that significant influence commences until the date that significant influence ceases.

The associates accounting policies align with the accounting policies of the Group. When the Group's share of losses exceeds its interest in an associate, the carrying amount of that interest, including any long-term investments, is reduced to zero and the recognition of further losses is discontinued except to the extent that the Group has an obligation or has made payments on behalf of the investee.

e) Foreign currency

Foreign currency transactions

Items included in the consolidated financial statements of each of the Group's entities are measured using the currency of the primary economic environment in which the entity operates ('the functional currency'). Transactions in foreign currencies are translated to the respective functional currencies of Group entities at exchange rates prevailing at the dates of the transactions. Monetary assets and liabilities denominated in foreign currencies at the reporting date are retranslated to the functional currency at the exchange rate prevailing at that date. The foreign currency gain or loss on monetary items is the difference between amortised cost in the functional currency at the beginning of the year, adjusted for effective profit and payments during the year and the amortised cost in foreign currency translated at the exchange rate prevailing at the end of the year.

Non-monetary assets and liabilities denominated in foreign currencies that are measured at fair value are retranslated to the functional currency at the exchange rate at the date that the fair value was determined. Non-monetary items in a foreign currency that are measured based on historical cost are translated using the exchange rate at the date of the transaction.

Foreign currency differences arising on retranslation are recognised in the consolidated statement of profit or loss, except for the differences which are recognised in the consolidated statement of comprehensive income arising on the retranslation of available-for-sale equity investments (except on impairment in which case foreign currency differences that have been recognised in other comprehensive income are reclassified to the consolidated statement of profit or loss).

THE ENERGY HOUSE HOLDING COMPANY K.S.C.P. AND SUBSIDIARIES

Notes to the consolidated financial statements for the year ended 31 December 2016

2. Basis of preparation and significant accounting policies (continued)

e) Foreign currency (continued)

Hyperinflationary economy

The financial statements of subsidiary companies whose functional currency is the currency of a hyperinflationary economy are adjusted for inflation in accordance with the procedures described in note 23 prior to their translation to Kuwaiti Dinars. Once restated, all items of the financial statements are converted to Kuwaiti Dinars using the closing exchange rate. Amounts shown for prior years for comparative purposes are not restated at consolidation level as the presentation currency of the Group is not of a hyperinflationary economy. On consolidation, the effect of price changes in the prior periods on the financial statements of the subsidiary has been recognized directly in the consolidated statement of changes in equity.

To determine the existence of hyperinflation, the Group assesses the qualitative characteristics of the economic environment of the country, such as the trends in inflation rates over the previous three years.

The financial statements of subsidiaries whose functional currency is the currency of a hyperinflationary economy are adjusted to reflect the changes in purchasing power of the local currency, such that all items in the statement of financial position not expressed in current terms (non-monetary items) are restated by applying a general price index at the reporting date and all income and expenses are restated quarterly by applying appropriate conversion factors as defined in note 23.

Foreign operations

The assets and liabilities of foreign operations, including goodwill and fair value adjustments arising on acquisition, are translated to Kuwaiti Dinars at exchange rates prevailing at the reporting date. Income and expenses of foreign operations are translated to Kuwaiti Dinars at exchange rates prevailing on the dates of the transactions.

Foreign currency differences are recognized in the consolidated statement of comprehensive income and presented in the foreign currency translation reserve in the consolidated statement of changes in equity. However, if the foreign operation is a non-wholly owned subsidiary, then the relevant portion of the translation difference is allocated to non-controlling interests. When a foreign operation is disposed of such that control, significant influence or joint control is lost, the cumulative amount in the foreign currency translation reserve related to that foreign operation is reclassified to the consolidated statement of profit or loss as part of the gain or loss on disposal. When the Group disposes of only part of its interest in a subsidiary that includes a foreign operation while retaining control, the relevant proportion of the cumulative amount is reattributed to non-controlling interests. When the Group disposes of only part of its investment in a joint venture that includes a foreign operation while retaining joint control, the relevant proportion of the cumulative amount is reclassified to the consolidated statement of profit or loss.





CONSOLIDATED FINANCIAL STATEMENTS

THE ENERGY HOUSE HOLDING COMPANY K.S.C.P. AND SUBSIDIARIES

Notes to the consolidated financial statements

for the year ended 31 December 2016

Basis of preparation and significant accounting policies (continued)

e) Foreign currency (continued)

When the settlement of a monetary item receivable from or payable to a foreign operation is neither planned nor likely in the foreseeable future, foreign currency gains and losses arising from such item are considered to form part of a net investment in the foreign operation and are recognised in the consolidated statement of comprehensive income, and presented in foreign currency translation reserve in the consolidated statement of changes in equity.

f) <u>Financial instruments</u>

i) Non-derivative financial assets

The Group initially recognises loans and receivables on the date that they are originated. All other financial assets are recognised initially on the trade date, which is the date that the Group becomes a party to the contractual provisions of the instrument.

The Group derecognises a financial asset when the contractual rights to the cash flows from the asset expire, or it transfers the rights to receive the contractual cash flows in a transaction in which substantially all the risks and rewards of ownership of the financial asset are transferred. Any interest in such transferred financial assets that is created or retained by the Group is recognised as a separate asset or liability.

The Group classifies non-derivative financial assets into the following categories:

- loans and receivables;
- available for sale financial assets; and
- fair value through profit or loss

Loans and receivables

Loans and receivables are financial assets with fixed or determinable payments that are not quoted in an active market. Such assets are recognised initially at fair value plus any directly attributable transaction costs. Subsequent to initial recognition, loans and receivables are measured at amortised cost using the effective profit method, less any impairment losses.

Loans and receivables comprise of cash and cash equivalents and trade and other receivables.

Cash and cash equivalents

Cash and cash equivalents comprise of cash balances and wakala deposits with original maturities of three months or less from the date of placement less bank overdrafts. The wakala deposits are subject to an insignificant risk of changes in their fair value and are used by the Group in the management of its short-term commitments.

THE ENERGY HOUSE HOLDING COMPANY K.S.C.P. AND SUBSIDIARIES

Notes to the consolidated financial statements

for the year ended 31 December 2016

2. Basis of preparation and significant accounting policies (continued)

f) Financial instruments (continued)

Available for sale financial assets

Available for sale financial assets are non-derivative financial assets that are designated as available for sale or are not classified in any of other categories of financial assets.

Available for sale financial assets are recognised initially at fair value plus any directly attributable transaction costs.

Subsequent to initial recognition, they are measured at fair value and changes therein, other than impairment losses are recognised in the consolidated statement of comprehensive income and presented in the fair value reserve in the consolidated statement of changes in equity. When an investment is derecognised, the gain or loss accumulated in the consolidated statement of changes in equity is reclassified to the consolidated statement of profit or loss.

Financial assets at fair value through profit or loss

This category has two sub-categories: investments held for trading and those designated at fair value through statement of profit or loss at inception.

An investment is classified as held for trading if acquired principally for the purpose of selling in the short term or if it forms part of an identified portfolio of investments that are managed together and has a recent actual pattern of short-term profit making or it is a derivative that is not designated and effective as a hedging instrument.

An investment is designated by the management on initial recognition if such designation eliminates or significantly reduces a measurement or recognition inconsistency that would otherwise arise or, if they are managed and their performance is evaluated and reported internally on a fair value basis in accordance with a documented risk management or investment strategy.

Investments in this category are classified as current assets if they are either held for trading or are expected to be realized within 12 months from the end of the reporting period.

ii) Non-derivative financial liabilities

The Group initially recognises debt securities issued and subordinated liabilities on the date that they are originated. All other financial liabilities are recognised initially at the trade date, which is the date that the Group becomes a party to the contractual provisions of the instrument.

The Group derecognises a financial liability when its contractual obligations are discharged, cancelled or expired.

The Group classifies non-derivative financial liabilities into the other financial liabilities category. Such financial liabilities are recognised initially at fair value less any directly attributable transaction costs. Subsequent to initial recognition, these financial liabilities are measured at amortised cost using the effective profit method.





CONSOLIDATED FINANCIAL STATEMENTS

THE ENERGY HOUSE HOLDING COMPANY K.S.C.P. AND SUBSIDIARIES

Notes to the consolidated financial statements

for the year ended 31 December 2016

2. Basis of preparation and significant accounting policies (continued)

f) Financial instruments (continued)

Other financial liabilities comprise of trade and other payables, term debts and other noncurrent liabilities.

Bank overdrafts that are repayable on demand and form an integral part of the Group's cash management are included as a component of cash and cash equivalents for the purpose of the consolidated statement of cash flows.

Trade payables

Trade payables are obligations to pay for goods or services that have been acquired in the ordinary course of business from suppliers. Trade payables are classified as current liabilities if payment is due within one year or less from the financial position date (or in the normal operating cycle of the business, if longer), otherwise, they are presented as non-current liabilities.

Trade payables are recognised initially at fair value and subsequently measured at amortised cost using the effective profit method.

Offsetting

Financial assets and liabilities are offset and the net amount presented in the consolidated statement of financial position when, and only when, the Group has a legal right to offset the amounts and intends either to settle on a net basis or to realise the asset and settle the liability simultaneously.

Income and expenses are presented on a net basis only when permitted under IFRS, or for gains and losses arising from a group of similar transactions such as in the Group's trading activity.

g) <u>Inventories</u>

Inventories are stated at the lower of purchase cost and net realisable value using the weighted average method after making allowance for any slow moving and obsolete items. Purchase cost includes the purchase price, import duties, transportation, handling and other direct costs except for borrowing costs. Net realisable value represents the estimated selling price less all estimated selling costs.

Property and equipment

Property and equipment is stated at cost less accumulated depreciation and any accumulated impairment losses. Cost includes the purchase price and directly associated costs of bringing the asset to a working condition for its intended use.

Depreciation is calculated based on the following estimated useful lives of the applicable assets on a straight-line basis commencing when the assets are ready for their intended use:

THE ENERGY HOUSE HOLDING COMPANY K.S.C.P. AND SUBSIDIARIES

Notes to the consolidated financial statements

for the year ended 31 December 2016

2. Basis of preparation and significant accounting policies (continued)

Property and equipment (continued)

Category	Useful lives
Buildings and leasehold properties Furniture, fixtures and office equipment	3 to 20 years
Motor vehicles and equipment	2 to 7 years 4 to 10 years

Property and equipment acquired under finance leases are depreciated over the shorter of the useful life of the asset and the lease term.

The estimated useful lives, residual values and depreciation methods are reviewed at each reporting date, with the effect of any changes in estimate accounted for on prospective basis.

Subsequent expenditure is capitalised only when it is probable that the future economic benefits associated with the expenditure will flow to the Group. Ongoing repair and maintenance are expensed as incurred.

Any gain or loss on disposal of an item of property and equipment (calculated as the difference between the net proceeds from disposal and the carrying amount of the item) is recognized in the consolidated statement of profit or loss.

i) <u>Leases</u>

Leased assets

Leases in terms of which the Group assumes substantially all of the risks and rewards of ownership are classified as finance leases. On initial recognition, the leased asset is measured at an amount equal to the lower of its fair value and the present value of the minimum lease payments. Subsequent to initial recognition, the asset is accounted for in accordance with the accounting policy applicable to that asset.

Other leases are operating leases and are not recognised in the Group's consolidated statement of financial position. Leases in which a significant portion of the risks and rewards of ownership are retained by the lessor are classified as operating leases.

Lease payments

Payments made under operating leases are recognised in the consolidated statement of profit or loss on a straight line basis over the term of the lease. Lease incentives received are recognised as an integral part of the total lease expense, over the term of the lease.

Minimum lease payments made under finance leases are apportioned between the finance expense and the reduction of the outstanding liability. The finance expense is allocated to each period during the lease term so as to produce a constant rate of profit on the remaining balance of the liability.





CONSOLIDATED FINANCIAL STATEMENTS

THE ENERGY HOUSE HOLDING COMPANY K.S.C.P. AND SUBSIDIARIES

Notes to the consolidated financial statements for the year ended 31 December 2016

Basis of preparation and significant accounting policies (continued)

Leases (continued)

At inception of an arrangement, the Group determines whether such an arrangement is or contains a lease. This will be the case if the following two criteria are met:

- the fulfilment of the arrangement is dependent on the use of a specific asset or assets;
 and
- the arrangement contains a right to use the asset(s).

At inception or on reassessment of the arrangement, the Group separates payments and other consideration required by such an arrangement into those for the lease and those for other elements on the basis of their relative fair values. If the Group concludes for a finance lease that it is impracticable to separate the payments reliably, then an asset and a liability are recognised at an amount equal to the fair value of the underlying asset. Subsequently the liability is reduced as payments are made and an imputed finance cost on the liability is recognised using the Group's incremental borrowing rate.

i) Intangible assets

Intangible assets are shown at historical cost. Intangible assets have a finite useful life and are carried at cost less accumulated amortization. Amortization is calculated using the straight line method to allocate the cost of intangible assets over their estimated useful lives.

Goodwill is not amortised, but is reviewed for impairment at least annually. Any impairment loss is recognised immediately in the consolidated statement of profit or loss and is not subsequently reversed. On disposal of a subsidiary, the attributable amount of goodwill is included in the determination of the profit or loss on disposal.

k) <u>Investment properties</u>

Investment properties are measured initially at cost, including transaction costs. The carrying amount includes the cost of replacing part of an existing investment property at the time that cost is incurred if the recognition criteria are met and excludes the costs of day to day servicing of an investment property. Subsequent to initial recognition, investment property is stated at fair value, which reflects market conditions at the reporting date that is determined based on the lower of two valuations performed by independent valuers using valuation methods consistent with the nature and usage of the investment property. Gains or losses arising from changes in the fair values of investment property are included in the consolidated statement of profit or loss in the year in which they arise.

Investment properties are derecognized when either it has been disposed of or when the investment property is permanently withdrawn from use and no future economic benefits is expected from its disposal. The difference between the net disposal proceeds and the carrying amount of the asset is recognized in the consolidated statement of profit or loss in the year of derecognition.

Transfers are made to or from investment property only when there is a change in use. For a transfer from investment property to owner occupied property, the deemed cost for subsequent accounting is the fair value at the date of change in use. If owner occupied property becomes an investment property, the Group accounts for such property in accordance with the policy stated under property and equipment up to the date of change in use.

THE ENERGY HOUSE HOLDING COMPANY K.S.C.P. AND SUBSIDIARIES

Notes to the consolidated financial statements

for the year ended 31 December 2016

2. Basis of preparation and significant accounting policies (continued)

l) Provisions

Provisions are recognised when the Group has a present obligation (legal or constructive) as a result of a past event, it is probable that the Group will be required to settle the obligation, and a reliable estimate can be made of the amount of the obligation. Where there are a number of similar obligations, the likelihood that an outflow will be required in settlement is determined by considering the class of obligations as a whole.

The amount recognised as a provision is the best estimate of the consideration required to settle the present obligation at the financial position date, taking into account the risks and uncertainties surrounding the obligation. Where a provision is measured using the cash flows estimated to settle the present obligation, its carrying amount is the present value of those cash flows.

m) Impairment

i) Non-derivative financial assets

A financial asset, not classified as at fair value through profit or loss, is assessed at each reporting date to determine whether there is objective evidence that it is impaired. A financial asset is impaired if there is objective evidence of impairment as a result of one or more events that occurred after the initial recognition of the asset, and that loss event(s) had an impact on the estimated future cash flows of that asset that can be estimated reliably.

Objective evidence that financial assets are impaired includes default or delinquency by a debtor, restructuring of an amount due to the Group on terms that the Group would not consider otherwise, indications that a debtor or issuer will enter bankruptcy, adverse changes in the payment status of borrowers or issuers, economic conditions that correlate with defaults or the disappearance of an active market for a security. In addition, for a financial asset in available for sale equity, a significant or prolonged decline in its fair value below its cost is objective evidence of impairment.

Financial assets measured at amortised cost

The Group considers evidence of impairment for financial assets measured at amortised cost (loans and receivables) at both a specific asset and collective level. All individually significant assets are assessed for specific impairment. Those found not to be specifically impaired are then collectively assessed for any impairment that has been incurred but not yet identified. Assets that are not individually significant are collectively assessed for impairment by grouping together assets with similar risk characteristics.

In assessing collective impairment, the Group uses historical trends of the probability of default, the timing of recoveries and the amount of loss incurred, adjusted for management's judgment as to whether current economic and credit conditions are such that the actual losses are likely to be greater or less than suggested by historical trends.

An impairment loss in respect of a financial asset measured at amortised cost is calculated as the difference between its carrying amount and the present value of the estimated future cash flows discounted at the asset's original effective cost rate. Losses are recognised in the consolidated statement of profit or loss.





CONSOLIDATED FINANCIAL STATEMENTS

THE ENERGY HOUSE HOLDING COMPANY K.S.C.P. AND SUBSIDIARIES

Notes to the consolidated financial statements for the year ended 31 December 2016

2. Basis of preparation and significant accounting policies (continued)

m) Impairment (continued)

Available for sale financial assets

Impairment losses on available for sale financial assets are recognised by reclassifying the losses accumulated in the fair value reserve in equity to the consolidated statement of profit or loss. The cumulative loss that is reclassified from the consolidated statement of changes in equity to the consolidated statement of profit or loss is the difference between the acquisition cost, net of any principal repayment and amortization and the current fair value, less any impairment loss recognised previously in the consolidated statement of profit or loss. Changes in cumulative impairment losses attributable to application of the effective profit method are reflected as a component of finance income. If, in a subsequent period, the fair value of an impaired available for sale debt security increases and the increase can be related objectively to an event occurring after the impairment loss was recognised, then the impairment loss is reversed, with the amount of the reversal recognised in the consolidated statement of profit or loss. However, any subsequent recovery in the fair value of an impaired available for sale equity security is recognised in the consolidated statement of comprehensive income.

ii) Non-financial assets

The carrying amounts of the Group's non-financial assets other than deferred tax assets, are reviewed at each reporting date to determine whether there is any indication of impairment. If any such indication exists, then the asset's recoverable amount is estimated. Goodwill is tested annually for impairment. An impairment loss is recognised if the carrying amount of an asset or cash-generating unit (CGU) exceeds its recoverable amount.

The recoverable amount of an asset or CGU is the greater of its value in use and its fair value less costs to sell. In assessing value in use, the estimated future cash flows are discounted to the present value using a discount rate that reflects current market assessments of the time value of money and the risks specific to the asset or CGU. For the purpose of impairment testing, assets are grouped together into the smallest group of assets that generates cash inflows from continuing use that are largely independent of the cash inflows of other assets or CGUs. Subject to an operating segment ceiling test, CGUs to which goodwill has been allocated are aggregated so that the level at which impairment testing is performed reflects the lowest level at which goodwill is monitored for internal reporting purposes. Goodwill acquired in a business combination is allocated to groups at CGUs that are expected to benefit from the synergies of the combination.

Impairment losses are recognised in the consolidated statement of profit or loss. Impairment losses recognised in respect of CGUs are allocated first to reduce the carrying amount of any goodwill allocated to the CGU (group of CGUs), and then to reduce the carrying amounts of the other assets in the CGU (group of CGUs) on a pro-rata basis.

An impairment loss in respect of goodwill is not reversed. For other assets, an impairment loss is reversed only to the extent that the asset's carrying amount does not exceed the carrying amount that would have been determined, net of depreciation or amortisation, if no impairment loss had been recognised.

THE ENERGY HOUSE HOLDING COMPANY K.S.C.P. AND SUBSIDIARIES

Notes to the consolidated financial statements for the year ended 31 December 2016

2. Basis of preparation and significant accounting policies (continued)

n) Provision for staff indemnity

Provision is made for amounts payable to employees under the Kuwaiti Labour Law, employee contracts and applicable labour laws in the countries where the subsidiaries operate. The expected costs of these benefits are accrued over the period of employment. The Group also contributes to the government defined contribution plan for its Kuwaiti employees in accordance with the legal requirements in Kuwait.

In case of arrangements where the payment of end of service benefits is reimbursed by the counterparty, the Group record the related amount as other receivable.

o) Revenue recognition

Revenue is recognised to the extent that it is probable that the economic benefits will flow to the Group and the revenue can be reliably measured, regardless of when the payment is being made. Revenue is measured at the fair value of the consideration received or receivable, taking into account contractually defined terms of payment and excluding taxes or duty. The Group assesses its revenue arrangements against specific criteria to determine if it is acting as principal or agent. The Group has concluded that it is acting as a principal in all of its revenue arrangements.

The specific revenue recognition criteria applied to significant elements of revenue is set out below:

Construction contracts

The Group principally operates fixed price contracts. If the outcome of such a contract can be reliably measured, revenue associated with the construction contract is recognised by reference to the stage of completion of the contract activity at reporting date (the percentage of completion method).

The outcome of a construction contract can be estimated reliably when the total contract revenue can be measured reliably, it is probable that economic benefits associated with the contract will flow to the entity, the costs to complete the contract and the stage of completion can be measured reliably and the contract costs attributable to the contract can be clearly identified and measured reliably so that actual contract costs incurred can be compared with prior estimates. When the outcome of a construction cannot be estimated reliably (principally during early stages of a contract), contract revenue is recognised only to the extent of costs incurred that are expected to be recoverable. In applying the percentage of completion method, revenue recognised corresponds to the total contract revenue (as defined below) multiplied by the actual completion rate based on the proportion of total contract costs (as defined below) incurred to date and the estimated costs to complete.

Contract revenue corresponds to the initial amount of revenue agreed in the contract and any variations in contract work, claims and incentive payments to the extent that it is probable that they will result in revenue and they can be reliably measured.





CONSOLIDATED FINANCIAL STATEMENTS

THE ENERGY HOUSE HOLDING COMPANY K.S.C.P. AND SUBSIDIARIES

Notes to the consolidated financial statements

for the year ended 31 December 2016

2. Basis of preparation and significant accounting policies (continued)

o) Revenue recognition (continued)

Contract costs include costs that relate directly to the specific contract and costs that are attributable to contract activity in general and can be allocated to the contract. Costs that relate directly to a specific contract comprise: site labour costs (including site supervision) costs of materials used in construction; depreciation of equipment used on the contract costs of design, and technical assistance that is directly related to the contract.

Sale of goods

Revenue from sale of goods is recognised when the significant risks and rewards of ownership of the goods have passed to the buyer, usually on delivery of the goods.

Rendering of services

Revenue from rendering of services is recognised when the outcome of the transaction can be estimated reliably, by reference to the stage of completion of the transaction at the reporting date.

Rental income

Rental income arising from operating leases on investment property is accounted for on a straight line basis over the term of the lease.

Dividend income

Dividend income is recognised when the Group's right to receive payment is established, which is generally when shareholders approve the dividend.

Sales of equipment

Revenue from sales of peripheral and other equipment is recognised when the significant risks and rewards of ownership are transferred to the buyer which is normally when the equipment is delivered and accepted by the customer.

p) <u>Taxation</u>

Certain subsidiaries are subject to taxes on income in various foreign jurisdictions. Income tax expense represents the sum of the tax currently payable and deferred tax.

Taxation on overseas subsidiaries is calculated on the basis of the tax rates applicable and prescribed according to the prevailing laws, regulations and instructions of the countries where these subsidiaries operate.

THE ENERGY HOUSE HOLDING COMPANY K.S.C.P. AND SUBSIDIARIES

Notes to the consolidated financial statements

for the year ended 31 December 2016

Basis of preparation and significant accounting policies (continued)

q) Zakat, KFAS and NLST

Zakat, contribution to Kuwait Foundation for the Advancement of Sciences (KFAS) and National Labour Support Tax (NLST) represent levies/taxes imposed on the Company at the flat percentage of net profits attributable to the Company less permitted deductions under the prevalent respective fiscal regulations of the State of Kuwait. There are no significant differences between the tax/levy bases of assets and liabilities and their carrying amount for financial reporting purposes.

Tax/statutory levy	Rate
Contribution to KFAS	1.0% of net profit less permitted deductions
NLST	2.5% of net profit less permitted deductions
Zakat	1.0% of net profit less permitted deductions

Finance costs

Finance costs representing profit on financial liabilities are calculated on an accrual basis and are recognised in the consolidated statement of profit or loss in the year in which they are incurred.

s) <u>Contingencies</u>

Contingent liabilities are not recognised in the consolidated statement of financial position, but are disclosed unless the possibility of an outflow of resources embodying economic benefits is remote.

Contingent assets are not recognised in the consolidated statement of financial position, but are disclosed when an inflow of economic benefits is probable.

Critical accounting judgements and key sources of estimation uncertainty

In the application of the Group's accounting policies, which are described in note 2, management is required to make judgements, estimates and assumptions about the carrying amounts of assets and liabilities that are not readily apparent from other sources. The estimates and associated assumptions are based on historical experience and other factors that are considered to be relevant. Actual results may differ from these estimates.

The estimates and underlying assumptions are reviewed on an ongoing basis. Revisions to accounting estimates are recognised in the period in which the estimate is revised if the revision affects only that period, or in the period of the revision and future periods if the revision affects both current and future periods.





CONSOLIDATED FINANCIAL STATEMENTS

THE ENERGY HOUSE HOLDING COMPANY K.S.C.P. AND SUBSIDIARIES

Notes to the consolidated financial statements for the year ended 31 December 2016

3. Critical accounting judgements and key sources of estimation uncertainty (continued)

Critical judgements in applying accounting policies

The following are the critical judgements, apart from those involving estimations (see below), that management has made in the process of applying the Group's accounting policies and that have the most significant effect on the amounts recognised in the consolidated financial statements.

Impairment of inventories

Inventories are held at the lower of cost and net realisable value. When inventories become old or obsolete, an estimate is made of their net realisable value. For individually significant amounts this estimation is performed on an individual basis. Amounts which are not individually significant, but which are old or obsolete, are assessed collectively and a provision applied according to the inventory type and the degree of ageing or obsolescence, based on historical selling prices.

Classification of investments

On acquisition of an investment, the Group decides whether it should be classified as "financial assets at fair value through profit or loss" or "available for sale". The Group follows the guidance available in IAS 39 on classifying its investments.

Measurement of fair values

A number of the Group's accounting policies and disclosures require the measurement of fair values, for both financial and non-financial assets and liabilities.

The Group has an established control framework with respect to the measurement of fair values. This includes an investment team that has overall responsibility for overseeing all significant fair value measurements.

The investment team regularly reviews significant unobservable inputs and valuation adjustments. If the third party information, such as broker quotes or pricing services, is used to measure fair values, then the valuation team assesses the evidence obtained from the third parties to support the conclusion that such valuations meet the requirements of IFRS, including the level in the fair value hierarchy in which such valuations should be classified.

When measuring the fair value of an asset or a liability, the Group uses market observable data as far as possible. Fair values are categorized into different levels in a fair value hierarchy based on inputs used in the valuation techniques (note 25).

If the inputs used to measure the fair value of an asset or a liability might be categorized in different levels of the fair value hierarchy, then the fair value measurement is categorized in its entirety in the same level of the fair value hierarchy as the lowest level input that is significant to the entire measurement.

The Group recognizes transfers between levels of the fair value hierarchy at the end of the reporting period during which the change has occurred.

THE ENERGY HOUSE HOLDING COMPANY K.S.C.P. AND SUBSIDIARIES

Notes to the consolidated financial statements

for the year ended 31 December 2016

Critical accounting judgements and key sources of estimation uncertainty (continued)

Impairment of investments

The Group treats available for sale financial assets as impaired when there has been a significant or prolonged decline in the fair value below its cost. The determination of what is "significant" or "prolonged" requires judgment. In addition, the Group also evaluates among other factors, normal volatility in the share price for quoted investments and the future cash flows and discount factors for unquoted investments.

Finance lease

The Group has entered into a sale and lease back transaction with a related party. The Group has determined, based on evaluation of the terms and conditions of the arrangements and classified the lease as finance lease.

Estimated cost on uncompleted contracts

Revenue from installation contracts is measured by reference to the percentage of costs incurred to the estimated total costs for each contract applied to the estimated contract revenue, and reduced by the proportion of revenue previously recognised. This requires the management to use judgment in the estimation of the total cost expected to complete each contract.

Profit on uncompleted contracts

Profit on uncompleted contracts is only recognised when the contract reaches a point where the ultimate profit can be estimated with reasonable certainty. This requires the Group's management to determine the level at which reasonable estimates can be reached.

Key sources of estimation uncertainty

The following are the key assumptions concerning the future and other key sources of estimation uncertainty at the financial position date, that have a significant risk of causing a material adjustment to the carrying amounts of assets and liabilities within the next financial year.

Impairment of receivables

The impairment charge reflects estimates of losses arising from the failure or inability of the parties concerned to make the required payments. The charge is based on the ageing of the party accounts, the customer's credit worthiness and the historic write-off experience.

Fair value of unquoted equity investments

The fair value of financial instruments that are not traded in an active market is determined by using valuation techniques. The Group uses its judgement to select a variety of methods and make assumptions that are mainly based on market conditions existing at the end of each reporting period.





CONSOLIDATED FINANCIAL STATEMENTS

THE ENERGY HOUSE HOLDING COMPANY K.S.C.P. AND SUBSIDIARIES

Notes to the consolidated financial statements

for the year ended 31 December 2016

3. Critical accounting judgements and key sources of estimation uncertainty (continued)

Impairment of goodwill

Determining whether goodwill is impaired requires an estimation of the value in use of the cashgenerating units to which goodwill has been allocated. The value in use calculation requires the entity to estimate the future cash flows expected to arise from the cash-generating unit and a suitable discount rate in order to calculate present value.

Impairment of property and equipment and intangible assets

The carrying amounts of the Group's assets are reviewed at each reporting date to determine whether there is any indication or objective evidence of impairment or when annual impairment testing for an asset is required. If any such indication or evidence exists, the asset's recoverable amount is estimated and an impairment loss is recognised in the consolidated statement of profit or loss whenever the carrying amount of an asset exceeds its recoverable amount.

Impairment of non-financial assets and useful lives

The Group's management tests annually whether non-financial assets have suffered impairment in accordance with the accounting policies stated in note 2. The recoverable amount of an asset is determined based on value-in-use method. This method uses estimated cash flow projections over the estimated useful life of the asset discounted using market rates.

The Group's management determines the useful lives and the related depreciation and amortisation charge. The depreciation and amortisation charge for the year will change significantly if actual life is different from the estimated useful life of the asset.

٠.	
K.S.C.	
MPANY	
0250	
HOLDI	
OUSE	SIES
ENERGY HOUSE HOLDING COMPANY K.S.C.P.	AND SUBSIDIARIE
THEEN	ND SUI
	4

Notes to the consolidated financial statements For the year ended 31 December 2016

Property and equipment						
			Furniture,			
		Buildings and	fixtures and		Capital	
		leasehold	office	Motor vehicles	work-in	
	Land	properties	equipment	and equipment	progress	Total
Cost	EZ	KD	KD	KD	KD	KD
Balance at 1 January 2015	1,230,000	697,338	349,320	9,586,777	53,606	11,917,041
Additions	•	44,846	111,074	1,646,343	ı	1,802,263
Disposals		•	(2,184)	(618,638)	1	(620,822)
Currency translation effects		1,939	3,367	340,862	105	346,273
Balance at 31 December 2015	1,230,000	744,123	461,577	10,955,344	53,711	13,444,755
Additions	9	35,454	35,585	479,006	593,005	1,143,050
Disposals	•		•	(702,848)		(702,848)
Currency translation effects		(27,060)	(2,873)	(876,464)	(3,141)	(909,538)
Balance at 31 December 2016	1,230,000	752,517	494,289	9,855,038	643,575	12,975,419
Accumulated depreciation						
Balance at 1 January 2015	•	277,299	255,745	5,402,633	,	5,935,677
Charge for the year		41,566	90,329	793,729	٠	925,624
Related to disposals			(2,082)	(532,353)		(534,435)
Currency translation effects	,	1,101	2,211	82,794		86,106
Balance at 31 December 2015		319,966	346,203	5,746,803		6,412,972
Charge for the year	•	90,180	80,224	1,042,628		1,213,032
Related to disposals	•	•	•	(614,362)	•	(614,362)
Impairment, net (note 18)		•	•	2,875,358		2,875,358
Currency translation effects	•	(20,499)	(1,677)	(519,386)	•	(541,562)
Balance at 31 December 2016	•	389,647	424,750	8,531,041	•	9,345,438



THE ENERGY HOUSE HOLDING COMPANY K.S.C.P. AND SUBSIDIARIES

Notes to the consolidated finance For the year ended 31 December

2,882 2,882 3,205 3,187 10,219 3,629 3,629 3,629 3,629 3,629 3,629 3,629	Property and equipment (continued)		Buildings and	Furniture,	,	Capital	
1,230,000		Land	properties KD	nxtures and office equipment KD	Motor vehicles and equipment	work-in progress	Total
7 - 472,384 24,876 2,289,164 96,414 2,511 1 (2,541) (466) (12,233) 27,595 - (2,541) (466) (12,233) 27,595 - (2,643) 26,116 109,789 27,595 - (526,433) 1,050,590 165,900 7,595,261 177,720 10 1,230,000 362,870 66,539 1,323,997 643,575 3 - (526,433) 56,526 2,386,720 124,009 3 - (526,433) 36,526 2,386,720 124,009 3 - (1,209) 311 (74,705) 25,297 3 - (1,209) 34,43,19 38,43,20 149,306 3 - (1,230,000) 1,177,189 128,021 3,773,36 792,881 7	rying amounts: 11 December 2015 (before adjustment)	1,230,000	424,157	115.374	5.208.541	53.711	7 031 783
- 472,334 24,876 2,289,164 96,414 (2,561) (466) (12,233) 27,595 (12,233) (1	act of hyperinflation (note 23)					11,000	1,001,100
1,230,000 1,200,000 1,177,189 1,86,677 1,230,000 1,177,189 1,86,677 1,230,000 1,177,189 1,86,677 1,80,000 1,177,189 1,80,000 1,177,189 1,80,000 1,177,189 1,80,000 1,177,189 1,80,000 1,177,189 1,80,000 1,177,189 1,80,000 1,177,189 1,80,000 1,177,189 1,80,001 1,177,189 1,28,021 1,230,000 1,177,189 1,28,021 1,230,000 1,177,189 1,28,021 1,230,000 1,177,189 1,28,021 1,230,000 1,177,189 1,28,021 1,230,000 1,177,189 1,28,021 1,230,000 1,177,189 1,28,021 1,230,000 1,177,189 1,230,000	ning hyperinflation at 1 January 2015	0	472,384	24,876	2,289,164	96.414	2.882.838
156,610 26,116 109,789 27,595 1,230,000 1,050,590 165,900 7,595,261 177,720 1,230,000 362,872 69,539 1,323,997 643,575 1,230,000 362,872 69,539 1,323,997 643,575 1,230,000 1,17,189 128,021 128,021 1,230,000 1,17,189 128,021 128,021 1,230,000 1,17,189 128,021 1,230,000 1,17,180 128,021 1,230,000 1,17,180 128,021 1,230,000 1,17,180 128,021 1,230,000 1,17,180 128,021 1,230,000 1,17,180 128,021 1,230,000 1,17,180 128,021 1,230,000 1,17,180 128,021 1,230,000 1,17,180 128,021 1,230,000 1,17,180 128,021 1,230,000 1,17,180 128,021	ct on depreciation	ī	(2,561)	(466)	(12,233)		(15.260)
1,230,000 626,433 50,326 2,386,720 124,009 1,230,000 1,050,590 165,900 7,595,261 177,720 1,230,000 362,870 69,539 1,323,997 643,575 - 626,433 50,256 2,386,720 124,009 - 1209 7,645 101,314 25,297 - 814,517 8,482 143,329 149,306 - 814,77,189 128,021 3,737,326 792,881	nge in carrying value		156,610	26,116	109.789	27.595	320,110
1,230,000	prinflation at 31 December 2015		626,433	50,526	2.386.720	124,009	3 187 688
1,230,000 362,870 69,539 1,323,997 643,575 - 626,433 \$6,526 2,386,720 124,009 - 1,209 311 (74,705) - - 186,677 7,645 101,314 25,297 - 814,519 58,482 2,413,329 149,306 - 1,177,189 128,021 3,737,326 792,881	1sted balance at 31 December 2015	1,230,000	1,050,590	165,900	7,595,261	177,720	10,219,471
- 626,433 50,526 2,386,720 124,009 - 1,209 311 (74,705) - 18,645 101,314 25,297 - 814,319 58,482 2,413,329 149,306 1,177,189 128,021 3,737,326 792,881	1 December 2016 (before adjustment)	1,230,000	362,870	69,539	1.323.997	643.575	3 620 081
- 020,433 50,520 2,386,720 124,009 - 1209 311 (74,705) - 186,677 7,645 101,314 25,297 1230,000 1,177,189 128,021 3,737,326 792,881	act of hyperinflation (note 23)		200				10000000
- 1,209 311 (74,705) - 186,677 7,645 101,314 25,297 - 1,230,000 1,177,189 128,021 3,737,326 792,881	mig hypermination at 1 January 2010		020,433	50,526	2,386,720	124,009	3.187,688
- 186,677 7,645 101,314 25,297 - 814,319 58,482 2,413,329 149,306 1,177,189 128,021 3,737,326 792,881	et on depreciation	•	1,209	311	(74,705)		(73.185)
- 814,319	ige in carrying value	-	186,677	7,645	101,314	25,297	320.933
1,230,000 1,177,189 128,021 3,737,326 792,881	srinflation at 31 December 2016		814,319	58,482	2,413,329	149,306	3,435,436
	isted balance at 31 December 2016	1,230,000	1,177,189	128,021	3,737,326	792,881	7,065,417

Land is in Kuwait with a market value as at 31 December 2016 of KD 2,125,000 (2015; KD 2,125,000). Notwithstanding the contractual term of lease, management considers that, based on market experience, the lease is renewable indefinitely, at similar nominal rates of rent and with no premium payable for renewal of the lease. Consequently as is common practice in the State of Kuwait, these leases have been accounted for as freehold land.

The allocation of depreciation expense for the year is as follows:

	9107	2015
	KD	2
Cost of revenue	1,143,625	834,552
General and administration expenses	142,592	106,332
	1,286,217	940,884

THE ENERGY HOUSE HOLDING COMPANY K.S.C.P. AND SUBSIDIARIES

Notes to the consolidated financial statements

for the year ended 31 December 2016

Intangible assets and goodwill

	Goodwill	Other intangible assets	Total
	KD	KD	KD
Cost			
As at January 2015	15,900	1,590,206	1,606,106
Currency translation effects	700		700
Balance at 31 December 2015	16,600	1,590,206	1,606,806
Currency translation effects	40	-	40
Balance at 31 December 2016	16,640	1,590,206	1,606,846
Accumulated amortisation and impairment			
loss			
Balance at 1 January 2015	-	1,299,224	1,299,224
Charge for the year	-	90,030	90,030
Impairment loss (note 18)	-	200,952	200,952
Balance at 31 December 2015	-	1,590,206	1,590,206
Impairment loss (note 18)	16,640	-	16,640
Balance at 31 December 2016	16,640	1,590,206	1,606,846
Carrying amounts			
At 31 December 2015	16,600	-	16,600
At 31 December 2016	-		-

Other intangible assets comprised of license to market a process developed by an associate in the Middle East & North Africa region and certain areas in Asia. During the previous year, the Group has impaired the license in full.

In accordance with the requirements of IFRS, the Group has carried out an impairment test on goodwill relating to its subsidiary. The recoverable amount of the subsidiaries have been determined on the higher of the value in use or fair value less costs to sell. As the recoverable amount was lower than the carrying value, Group has impaired the goodwill in full.

Investment property

KD K	D
,030 8,001,32	28
228) (170,23	6)
053) (2,179,06	2)
,749 5,652,03	30
֡	,030 8,001,33 228) (170,23 053) (2,179,06





CONSOLIDATED FINANCIAL STATEMENTS

THE ENERGY HOUSE HOLDING COMPANY K.S.C.P. AND SUBSIDIARIES

Notes to the consolidated financial statements

for the year ended 31 December 2016

6. Investment property (continued)

Following amounts are recognized in the consolidated statement of profit or loss in respect of investment properties:

	2016 KD	2015 KD
Rental income	94,376	157,994

The hierarchy for determining and disclosing the fair value of investment property by valuation technique is presented in note 25.

7. Investment in associates

Movement of investment in associates is as follows:

	2016 KD	2015 KD
Balance at 1 January	2,489,024	4,041,115
Share of results	(148,140)	(462,361)
Impairment (note 18)	(542,320)	(923,794)
Dividends received	(9,605)	-
Currency translation effects	(60,841)	(92,291)
Effect of hyperinflation (note 23)	34,737	(73,645)
Balance at 31 December	1,762,855	2,489,024

Investment in associates represents the following:

		Percentage of	ownership		
Name of associates	Country	2016	2015 %	2016 KD	2015
Kitara OFIL Limited Al Dindir Petroleum	Mauritius	36.36	36.36	1,172,570	KD 1,244,170
International Company Limited Synfuels International,	Sudan	50.00	50.00	590,285	1,244,854
INC.	USA	23.38	23.38		-
				1,762,855	2,489,024

THE ENERGY HOUSE HOLDING COMPANY K.S.C.P. AND SUBSIDIARIES

Notes to the consolidated financial statements

for the year ended 31 December 2016

7. Investment in associates (continued)

Summary of the financial information of associates, not adjusted for the percentage held by the Group, is as follows:

2016	Total assets KD	Total liabilities KD	Income KD	Expenses KD	(Loss) / Profit KD
Synfuels International, INC.* Kitara OFIL Limited Al Dindir Petroleum	236,212 3,225,468	93,615 580	147,209 19,000	(185,543) (120,472)	(38,334) (101,472)
International Company Limited	2,091,271	947,412	200,000	(403,000)	(203,000)
2015					
Synfuels International, INC.	257,578	68,417	71,688	(166,556)	(94,868)
Kitara OFIL Limited Al Dindir Petroleum	3,422,404	595	61,625	(5,194)	56,431
International Company Limited	2,373,404	828,061	363,555	(374,546)	(10,991)

^{*} The carrying amount of the investment is fully impaired.

All associates are unquoted companies.

8. Financial assets available for sale

	2016 KD	2015 KD
Quoted equity securities	346,212	328,561
Unquoted equity securities	14,000,000	25,926,856
	14,346,212	26,255,417

Unquoted equity securities are carried at cost less impairment. During the year, based on the available information and cash flow projections, certain financial assets available for sale were impaired by KD 11,926,856 (2015: KD 6,320,000) (note 18).

Financial assets at fair value through profit or loss

2016	2015
KD	KD

7,964,538





CONSOLIDATED FINANCIAL STATEMENTS

THE ENERGY HOUSE HOLDING COMPANY K.S.C.P. AND SUBSIDIARIES

Notes to the consolidated financial statements

for the year ended 31 December 2016

9. Financial assets at fair value through profit or loss (continued)

The movement is as follows:

	2016 KD	2015 KD
Balance at 1 January	6,783,834	6,910,008
Purchase of investments	127,273	60,486
Disposal of investments	(3,635)	00,480
Unrealized gain / (loss)	1,036,138	(490,149)
Effect of foreign currency translation	20,928	303,489
Balance at 31 December	7.964.538	6 783 834

10. Accounts receivable and other assets

	2016 KD	2015 KD
Trade receivable, net Retention receivables Receivable on sale of a subsidiary Advances and prepayments Due from related parties (note 16) Other receivables	6,747,218 1,225,742 261,414 762,723 9,409 432,218 9,438,724	7,183,318 1,053,201 130,393 1,197,732 10,602 946,600 10,521,846

Movement in the allowance for doubtful debts for trade receivables is as follows:

	2016 KD	2015 KD
Balance at beginning of the year	1,691,259	1,944,749
Charge for the year	2,238,728	1,581,832
Reversal during the year	(1,259,706)	(1,792,848)
Effect of foreign currency translation	(2,133,300)	(42,474)
Balance at end of the year	536,981	1,691,259

Retention receivables are stated net of impairment of KD 50,000 (2015: KD 50,000).

Other receivables are stated net of impairment of KD 612,880 (2015: KD 640,500).

During the year, the Group has reversed an impairment of KD 1,259,706 (2015: KD 1,792,848) provided previously against receivables of one of the subsidiaries. The amount was received during the current year.

THE ENERGY HOUSE HOLDING COMPANY K.S.C.P. AND SUBSIDIARIES

Notes to the consolidated financial statements

for the year ended 31 December 2016

10. Accounts receivable and other assets (continued)

The ageing of trade receivables net of impairment is as follows:

	2016 KD	2015 KD
Neither past due nor impaired	3,171,091	4,311,603
Past due for 1 to 30 days	477,033	274,883
Past due for 31 to 90 days	1,821,790	1,163,919
Past due for more than 90 days	1,277,304	1,432,913
Total	6,747,218	7,183,318

Based on the past experience the unimpaired trade receivables are expected to be recoverable in full.

11. Bank balances, cash and term deposits

	2016 KD	2015 KD
Bank balances and cash	3,423,940	3,208,900
Wakala deposits	1,892,678	1,900,000
Bank balances and cash in the consolidated statement of financial position Restricted bank balances and wakala deposits of more than three	5,316,618	5,108,900
months	(2,250,574)	(2,445,904)
Cash and cash equivalents in the consolidated statement of cash flows	3,066,044	2,662,996

Wakala deposits with original maturities of more than three months include KD 1,892,678 (2015: KD 1,800,000) representing margin deposits held as security against the letters of guarantee (note 22). Restricted bank balances represent margin deposits that are held as security against letters of guarantee (note 22).

12. Equity

a) Share capital

The authorised, issued and fully paid up share capital as at 31 December 2016 consists of 750,000 thousand shares (2015: 750,000 thousand shares) of 100 fils each, contributed in cash.

b) Share premium

The share premium account is not available for distribution.





CONSOLIDATED FINANCIAL STATEMENTS

THE ENERGY HOUSE HOLDING COMPANY K.S.C.P. AND SUBSIDIARIES

Notes to the consolidated financial statements for the year ended 31 December 2016

12. Equity (continued)

c) Statutory reserve

In accordance with the Companies Law No. 1 of 2016, as amended, and its Executive Regulations and the Company's Memorandum of Incorporation, 10% of profit for the year attributable to shareholders of the Company before KFAS, NLST, Zakat and Directors' remuneration is required to be transferred to a statutory reserve until the reserve reaches a minimum of 50% of the paid up share capital.

This reserve is not available for distribution except for the amount in excess of 50% of share capital or payment of a dividend of 5% of paid up share capital in years when retained earnings are not sufficient for the payment of such dividends.

No transfer has been made for the years ended 31 December 2016 and 2015 due to losses incurred during the years.

d) Voluntary reserve

In accordance with the Company's Memorandum of Incorporation, 10% of profit for the year attributable to shareholders of the Company before KFAS, NLST, Zakat and Directors' remuneration is required to be transferred to the voluntary reserve until the shareholders decide to discontinue the transfer to the voluntary reserve.

No transfer has been made for the years ended 31 December 2016 and 2015 due to losses incurred during the years.

e) Other reserves

Other reserves comprises of amounts credited to equity on acquisitions of non-controlling interests which are accounted for as transactions with shareholders in their capacity as owners.

f) Board of Directors' remuneration

The provision for the Board of Directors' remuneration was made according to Article 198 of the Companies Law No. 1 of 2016 and it's Executive Regulations.

13. Subsidiaries and non-controlling interests

Subsidiaries of the Group are as follows:

Name of subsidiary	Country of incorporation	Effective	interest
		2016	2015
KDDB General Trading and Contracting Company W.L.L. ("KDDB") Higleig Petroleum Services and Investment	Kuwait	90.00%	90.00%
Company Ltd. ("Higleig")	Sudan	64.25%	64.25%
Nordic Intervention Services LLC ("NIS")	UAE	100.00%	100.00%
Nordic Energy FZC ("NES")	UAE	92.50%	92.50%
AREF Energy International Ltd ("AEIL")	Cayman Island	100.00%	100.00%

THE ENERGY HOUSE HOLDING COMPANY K.S.C.P. AND SUBSIDIARIES

Notes to the consolidated financial statements

for the year ended 31 December 2016

13. Subsidiaries and non-controlling interests (continued)

The following table summarizes the information relating to each of the Group's subsidiaries that has material non-controlling interests (NCI), before any intra-group eliminations:

31 December 2016	KDDB KD	Higleig KD	NES KD	Total KD
Non-current assets	2,215,099	8,583,724	935,013	11 722 927
Current assets	6,111,122	6,017,942	1,294,081	11,733,836 13,423,145
Non-current liabilities	(301,234)	(175,775)	1,274,001	(477,009)
Current liabilities	(9,023,466)	(4,608,537)	(547,328)	(14,179,331)
Net assets	(998,479)	9,817,354	1,681,766	10,500,641
Carrying amount of NCI	(99,848)	3,509,704	126,132	3,535,988
Revenue	8,058,848	2,076,821	2,972,350	13,108,019
Loss	(4,804,803)	(1,167,700)	(1,994,273)	(7,966,776)
Total comprehensive loss	(4,804,803)	(1,128,503)	(1,994,273)	(7,927,579)
Loss allocated to NCI	(480,480)	(417,453)	(149,570)	
Other comprehensive loss		(127,100)	(147,570)	(1,047,503)
allocated to NCI		(144,603)	(720)	(145,323)
31 December 2015				
Non-current assets	1,843,354	10,785,323	4,806,585	17,435,262
Current assets	5,860,824	7,183,237	1,331,943	14,376,004
Non-current liabilities	(201,035)	(158,040)	1,551,545	(359,075)
Current liabilities	(3,696,820)	(4,722,061)	(2,452,880)	(10,871,761)
Net assets	3,806,323	13,088,459	3,685,648	20,580,430
Carrying amount of NCI	380,632	4,679,125	276,424	5,336,181
Revenue	9,948,966	4,442,105	1,743,268	16,134,339
Profit	259,107	913,048	(298,255)	
Total comprehensive		713,040	(290,233)	873,900
income / (loss)	259,107	(2,122,878)	(131,556)	(1,995,327)
Profit allocated to NCI Other comprehensive (loss)	25,910	326,415	(22,369)	329,956





CONSOLIDATED FINANCIAL STATEMENTS

THE ENERGY HOUSE HOLDING COMPANY K.S.C.P. AND SUBSIDIARIES

Notes to the consolidated financial statements

for the year ended 31 December 2016

14. Accounts payable and other liabilities

	2016	2015
	KD	KD
Trade payables	2,368,231	2,382,120
Advances received from customers	1,007,016	1,903,364
Due to related parties (note 16)	12,216	308,380
Accruals	3,575,857	1,917,735
Dividend payable	280,475	854,924
Other payables	829,125	576,047
	8,072,920	7,942,570

15. Murabaha payables

Murabaha facilities are unsecured and majority are obtained from related parties (note 16).

16. Related party transactions

Related parties represent major shareholders, directors and key management personnel of the Group and entities controlled, jointly controlled or significantly influenced by such parties. Pricing policies and terms of these transactions are approved by the Group's management. Transactions between the Company and its subsidiaries which are related parties to the Company have been eliminated on consolidation and are not disclosed in this note. Transactions with related parties are as follows:

a)	Balances included in the consolidated statement of financial position	2016 KD	2015 KD
	The Ultimate Parent Company		
	Bank balances, cash and term deposits	2,865,658	599,487
	Murabaha payable	1,185,218	222,635
	The Parent Company		
	Murabaha payable	4,852,211	1,335,682
	Entities related to the shareholders		
	Accounts receivables and other assets	9,409	10,602
	Accounts payable and other liabilities	12,216	308,380

THE ENERGY HOUSE HOLDING COMPANY K.S.C.P. AND SUBSIDIARIES

Notes to the consolidated financial statements

for the year ended 31 December 2016

16.	Related	party	transactions	(continued)	
-----	---------	-------	--------------	-------------	--

related party transactions (continued)		
	2016	2015
	KD	KD
Contingent liability		
Letters of credit (note 22)	1,063,297	195,098
Transactions included in the consolidated statement of profit or loss		
The Ultimate Parent Company		
Finance income	11.842	4,636
Murabaha finance cost	21,436	11,026
The Parent Company		
Murabaha finance cost	49,058	1,382
Compensation of key management personnel		
Short term benefits	560,639	547,323
Termination benefits		36,144
	587,808	583,467
	Contingent liability Letters of credit (note 22) Transactions included in the consolidated statement of profit or loss The Ultimate Parent Company Finance income Murabaha finance cost The Parent Company Murabaha finance cost Compensation of key management personnel Short term benefits	2016

The amount of provision made for Audit Committee and Executive Committee remunerations for current year is nil (2015: KD 9,000 and KD 12,000 respectively).

The Group has entered into transactions with related parties on substantially the same terms as those with other parties on an arm's length basis.

17. Other income

Other income mainly represents income from scrap sales from one of the subsidiaries.

18. Net impairment loss

	2016 KD	2015 KD
Impairment / (reversal of impairment) of receivables,		
net	979,022	(211,016)
Impairment of inventories	520,713	(===,===)
Impairment of investment in associate (note 7)	542,320	923,794
Impairment of financial asset available for sale (note 8)	11,926,856	6,320,000
Impairment of goodwill (note 5)	16,640	0,520,000
Impairment of other intangible assets (note 5)	,	200,952
Impairment of property and equipment, net (note 4)	2,875,358	200,732
	16,860,909	7,233,730





CONSOLIDATED FINANCIAL STATEMENTS

THE ENERGY HOUSE HOLDING COMPANY K.S.C.P. AND SUBSIDIARIES

Notes to the consolidated financial statements

for the year ended 31 December 2016

18. Net impairment loss (continued)

The impairment loss of goodwill and property and equipment are recognized in relation to one of the subsidiaries' rigs as the daily rig rates with a key client have decreased and will have an impact on earnings in future and therefore the management has carried out an impairment test. According to this, management estimated the recoverable amounts of this cash generating unit based on value in use using weighted average cost of capital of 19.7% and a terminal value growth of 1% from 2019 onwards. Budgeted EBITDA is 15% over next three years. This is based on expectations of future outcomes including expected utilization based on work program provided by the client, taking into account prevailing rig rates and adjusted for anticipated revenue growth. The recoverable amount of the CGU was hence lesser than its carrying value, which resulted to full impairment of goodwill of KD 16,640 and impairment of property and equipment of KD 3,454,145.

19. Foreign exchange gain

The foreign exchange gain for the current year is arising mainly due to the impact of significant devaluation of the functional currency of a subsidiary during the year.

20. Basic and diluted loss per share

Loss per share attributable to shareholders of the Company is computed by dividing the loss for the year attributable to shareholders of the Company by the weighted average number of shares outstanding during the year as follows:

Loss for the year attributable to shareholders of the Company (KD)	2016 (19,993,323)	2015 (7,910,436)
Weighted average number of outstanding shares Basic and diluted loss per share attributable to	750,000,000	750,000,000
shareholders of the Company (fils)	(26.66)	(10.55)

21. Segment information

For management purposes, the Group is organised into two operating segments based on business units as follows:

Energy	:	Exploration, drilling, development and production of oil and gas, alternate and
		renewable sources of energy, licensing and other activities related to the energy

Others : Investment and other related services.

The management of the Company monitors the operating results of its business units separately for the purpose of making decisions about resource allocation and performance assessment. Segment performance is evaluated based on profit or loss for the year and is measured consistently with net profit or loss in the consolidated statement of profit or loss.

THE ENERGY HOUSE HOLDING COMPANY K.S.C.P. AND SUBSIDIARIES

Notes to the consolidated financial statements

for the year ended 31 December 2016

21. Segment information (continued)

31 December 2016	Energy KD	Others KD	Total KD
Segment revenues	12 100 010		12.100
Loss	13,108,019		13,108,019
	(20,994,096)	(46,730)	(21,040,826)
Depreciation and amortization	1,070,440	142,592	1,213,032
Impairment loss	16,844,269	16,640	16,860,909
Segment assets	45,669,571	3,736,749	49,406,320
Investment in associates	1,762,855	-,,,,,,,	1,762,855
Total assets	47,432,426	3,736,749	51,169,175
Total liabilities	14,334,578		14,334,578
Capital expenditures	1,143,050	-	1,143,050
31 December 2015			
Segment revenues	16,134,339		16,134,339
Loss	(7,189,910)	(390,570)	(7,580,480)
Depreciation and amortization	909,322	106,332	1,015,654
Impairment losses	7,233,730		7,233,730
Segment assets	60,681,896	5,652,030	66 222 026
Investment in associates	2,489,024	3,032,030	66,333,926 2,489,024
Total assets	63,170,920	5,652,030	68,822,950
Total liabilities	10,066,689		10,066,689
Capital expenditures	1,802,263		1,802,263

The Group also earns revenue and has assets mainly in three geographic markets: a) Kuwait b) Middle East and North Africa (MENA) and c) Outside MENA. The following table shows the distribution of the Group's segment revenues and non-current assets by geographic segment:

31 December 2016	Kuwait KD	MENA KD	Outside MENA KD	Total KD
Segment revenues	8,058,848	5,049,171	_	13,108,019
Non-current assets	1,174,992	11,800,934	21,964,538	34,940,464
31 December 2015				
Segment revenues	9,948,966	6,185,373	-	16,134,339
Non-current assets	3,105,848	15,795,552	32,710,690	51,612,090





CONSOLIDATED FINANCIAL STATEMENTS

THE ENERGY HOUSE HOLDING COMPANY K.S.C.P. AND SUBSIDIARIES

Notes to the consolidated financial statements

for the year ended 31 December 2016

22. Commitments and contingent liabilities

		2016	2015
		KD	KD
a)	Capital commitments		
	Commitment towards contribution of fund expenses	903,683	994,379
	Financial assets available for sale	6,593,400	6,480,000
		7,497,083	7,474,379
b)	Contingent liabilities		
	Letters of guarantee	4,817,334	6,764,733
	Letters of credit (note 16)	1,063,297	195,098
		5,880,631	6,959,831

No material liabilities are anticipated to arise out of contingent liabilities. The letters of guarantee are partly secured by bank balances and wakala deposits (note 11).

23. Hyperinflation adjustment

IAS 29 requires that financial statements prepared in the currency of a hyperinflationary economy be stated in terms of a measuring unit current at the statement of financial position date and that corresponding figures for previous periods be stated in the same terms to the latest statement of financial position date. This has been applied in Higleig, a subsidiary, which is declared by The International Monetary Fund (IMF) and hence the restatement has been calculated by means of conversion factors derived from the Consumer Price Index (CPI) provided by the Central Bank of Sudan (CBOS). The conversion factors used to restate the financial statements of the subsidiary are as follows:

	Index	Conversion factor
31 December 2016	617.400	1.101
31 December 2015	521.800	1.081
31 December 2014	428.300	1.151
31 December 2013	314.826	1.198
31 December 2012	262.793	1.444
31 December 2011	181.944	1.189

The above mentioned restatement is affected as follows:

- i. Financial statements prepared in the currency of a hyperinflationary economy are stated after applying the measuring unit current at statement of financial position date and corresponding figures for the previous period are stated on the same basis. Monetary assets and liabilities are not restated because they are already expressed in terms of the monetary unit current at the statement of financial position date. Monetary items are money held and items to be recovered or paid in money;
- Non-monetary assets and liabilities that are not carried at amounts current at the statement of financial position date and components of shareholders' equity are restated by applying the relevant conversion factors;

THE ENERGY HOUSE HOLDING COMPANY K.S.C.P. AND SUBSIDIARIES

Notes to the consolidated financial statements

for the year ended 31 December 2016

23. Hyperinflation adjustment (continued)

- iii. Comparative financial statements are restated using general inflation indices in terms of the measuring unit current at the statement of financial position date. Investment property and available for sale investments are indexed based on recent fair valuations. The resulting adjustments are taken directly to the consolidated statement of changes in equity;
- All items in the income statement are restated by applying the relevant quarterly average or year-end conversion factors; and
- v. The effect on the net monetary position of the Group is included in the consolidated statement of profit or loss as a monetary gain or loss from hyperinflation.

The application of the IAS 29 restatement procedures has the effect of amending certain accounting policies at the subsidiary's level which are used in the preparation of the financial statements under the historical cost conversion.

The hyperinflation adjustment of KD 864,226 (2015: KD 2,671,992) in the books of Higleig, up to 31 December 2016, has been adjusted directly in the consolidated statement of changes in equity.

The movement in non-monetary assets and liabilities due to hyperinflation is as follows:

	2016 KD	2015 KD
Property and equipment (note 4)	320,933	320,110
Investment in associates (note 7)	34,737	(73,645)
Investment property (note 6)	(461,053)	(2,179,062)
Inventories	(81,342)	442,798
Provision for staff indemnity	-	27,516
Other impact on the consolidated statement of profit or loss	(384,702)	(501,784)
•	(571,427)	(1,964,067)
Consolidated statement of changes in equity		
Attributable to:		
Shareholders of the Company	(555,266)	(1,716,755)
Non-controlling interests	(308,960)	(955,237)
	(864,226)	(2,671,992)
Consolidated statement of profit or loss		
Attributable to:		
Shareholders of the Company	188,123	454,842
Non-controlling interests	104,676	253,083
	292,799	707,925
Total impact of hyperinflation	(571,427)	(1,964,067)





CONSOLIDATED FINANCIAL STATEMENTS

THE ENERGY HOUSE HOLDING COMPANY K.S.C.P. AND SUBSIDIARIES

Notes to the consolidated financial statements for the year ended 31 December 2016

24. Financial instruments and risk management

Risk is inherent in the Group's activities but it is managed through a process of ongoing identification, measurement and monitoring, subject to risk limits and other controls. This process of risk management is critical to the Group's continuing profitability and each individual within the Group is accountable for the risk exposures relating to his or her responsibilities.

The Group's risk management focuses on actively securing the Group's short to medium term cash flows by minimizing the potential adverse effects on the Group's financial performance through internal risk reports. The Company's Board of Directors are ultimately responsible for the overall risk management and for approving risk strategies and principles.

The Group is exposed to credit risk, liquidity risk, market risk and operational risk. Market risk is subdivided into profit rate risk, foreign currency risk and equity price risk.

The independent risk control process does not include business risks such as changes in the environment technology and industry. They are monitored through the Group's strategic planning process.

Market risk

Market risk is the risk that changes in market prices, such as foreign currency exchange rates, profit rates and equity prices will affect the Group's income or the value of its holdings of financial instruments. The objective of market risk management is to manage and control market risk exposures within acceptable parameters, while optimising the return.

The Group's activities expose it primarily to the financial risks of changes in foreign currency exchange rates, profit rates and equity prices.

Foreign currency exchange risk

The Group is exposed to foreign exchange risk arising from various currency exposures, primarily with respect to the US Dollar and Sudanese Pounds. Foreign exchange risk arises from future commercial transactions, recognised assets and liabilities and net investments in foreign operations.

	2016 KD Equivalent	2015 KD Equivalent
US Dollar	9,649,557	10,578,393
Sudanese Pounds	9,817,346	13,088,459

THE ENERGY HOUSE HOLDING COMPANY K.S.C.P. AND SUBSIDIARIES

Notes to the consolidated financial statements for the year ended 31 December 2016

24. Financial instruments and risk management (continued)

Market risk (continued)

Foreign currency sensitivity analysis

The Group is maintaining exposure mainly to the US Dollar and Sudanese Pounds. The following table details the Group's sensitivity to a 10% increase in the KD against the other currencies (as a result of a change in the foreign currency) at the year end due to the assumed change in market rates, with all other variance held constant. A 10 % decrease in the KD against these currencies would have the opposite effect. A positive number indicates decrease in loss for the year before KFAS, NLST, Zakat and Directors' remunerations / equity and a negative number indicates increase in loss for the year before KFAS, NLST, Zakat and Directors' remuneration / equity.

	2016		2015	
	Effect on profit KD	Effect on equity KD	Effect on profit KD	Effect on equity KD
US Dollar Sudanese Pounds	(105,156) (116,770)	964,956 981,735	(83,550) 91,305	1,057,839 1,308,846

ii. Profit rate risk management

Profit rate risk arises from the possibility that changes in profit rates of Islamic financial instruments will affect future profitability of the Group. Profit rate risk is managed by the Finance Department of the Company. The Group is not significantly exposed to profit rate risk as a result of mismatches of profit rate re-pricing of assets and liabilities since it does not own significant floating rate Islamic financial assets and Islamic financial liabilities that could have a material impact on the Group's results before taxes and Board of Directors' remuneration.

iii. Equity price risk

Equity price risk is the risk that the fair values of equities decrease as the result of changes in the levels of equity indices and the value of individual stocks. The equity price risk exposure arises from the Group's investment portfolio. The Group manages the risk by focusing on the long term holding of equity assets, keeping its exposure at an acceptable level and by continuously monitoring the markets.

The effects of other comprehensive income (as a result of a change in fair value of financial assets available for sale) due to a 3% change in regional market indices, with all other variables held constant, is not significant.





CONSOLIDATED FINANCIAL STATEMENTS

THE ENERGY HOUSE HOLDING COMPANY K.S.C.P. AND SUBSIDIARIES

Notes to the consolidated financial statements

for the year ended 31 December 2016

24. Financial instruments and risk management (continued)

Credit risk management

Credit risk is the risk that one party to a financial instrument will fail to discharge an obligation and cause the other party to incur a financial loss. The Group's credit policy and exposure to credit risk is monitored on an ongoing basis. The Group seeks to avoid undue concentrations of risks with individuals or groups of customers in specific locations or business through diversification.

With respect to credit risk arising from the other financial assets of the Group, which comprise bank balances and other assets, the Group's exposure to credit risk arises from default of the counterparty, with a maximum exposure equal to the carrying amount of these instruments. Where financial instruments are recorded at fair value, it represents the current maximum credit risk exposure but not the maximum risk exposure that could arise in the future as a result of changes in values.

The Group does not have any significant credit risk exposure to any single counterparty or any group of counterparties having similar characteristics.

i. Exposure to credit risk

The carrying amount of financial assets represents the maximum credit exposure. The maximum exposure to credit risk at the reporting date was:

	Carrying amount	
	2016 KD	2015 KD
Bank balances Accounts receivable and other assets	5,189,669 9,017,528	5,066,923 10,100,650
	14,207,197	15,167,573

The maximum exposure to credit risk for financial assets at the reporting date by geographic region was:

	Carrying amount	
	2016	2015
	KD	KD
Kuwait	7,806,615	10,645,568
MENA (other than Kuwait)	6,362,980	4,460,875
Outside MENA	37,602	61,130
	14,207,197	15,167,573

THE ENERGY HOUSE HOLDING COMPANY K.S.C.P. AND SUBSIDIARIES

Notes to the consolidated financial statements for the year ended 31 December 2016

24. Financial instruments and risk management (continued)

Credit risk management (continued)

The Group's credit risk bearing assets can be analysed by the industry sector as follows:

	Carrying amount	
	2016 KD	2015 KD
Banks and other financial institutions	5,189,669	5,066,923
Others	9,017,528	10,100,650
	14,207,197	15,167,573

Credit quality of financial assets

The credit quality of financial assets that are neither past due nor impaired can be assessed by reference to historical information about counterparty default rates.

The Group has fully provided for all receivables due for a period greater than 365 days as a result of historical experience. Trade receivables between 30 days and 365 days are provided for based on estimated irrecoverable amounts determined by reference to past default experience.

Liquidity risk management

Liquidity risk is the risk that the Group will be unable to meet its liabilities when they fall due. Liquidity risk can be caused by market disruptions or credit downgrades which may cause certain sources of funding to dry up immediately. To guard against this risk, the Company's management has diversified funding sources and assets are managed with liquidity in mind, maintaining a healthy balance of cash and cash equivalents, and readily marketable securities.

The table below summarizes the analysis of Group's financial liabilities based on contractual undiscounted repayment obligations. The liquidity profile of financial liabilities reflects the projected cash flows which includes profit payments over the life of these financial liabilities.





CONSOLIDATED FINANCIAL STATEMENTS

THE ENERGY HOUSE HOLDING COMPANY K.S.C.P. AND SUBSIDIARIES

Notes to the consolidated financial statements

for the year ended 31 December 2016

24. Financial instruments and risk management (continued)

Liquidity risk management (continued)

Murabaha payable	KD	31 December 2016 C	Less than 1 year KD	More than 1 year KD	Total KD
Second	le -	rabaha payable	6,261,654	-	6,261,654
Commitments Commitment towards Commitment towards Commitment towards Commitment towards Commitment towards Commitment towards Commitment Commit	3,619,386	ilities			8,072,920 14,334,574
Financial assets available for sale	vards	nmitments nmitment towards	10,024,510	000,070	14,334,374
At 31 December 2015 Financial liabilities Murabaha payable - 1,558,317 - 1,55 Accounts payable and other liabilities 2,996,692 3,987,271 958,607 7,90 2,996,692 5,545,588 958,607 9,50 Commitments Commitments Commitment towards contribution of fund expenses - 994,379 - 995 Financial assets available for	available for		903,683	-	903,683
At 31 December 2015 Financial liabilities Murabaha payable - 1,558,317 - 1,5 Accounts payable and other liabilities 2,996,692 3,987,271 958,607 7,9 2,996,692 5,545,588 958,607 9,50 Commitments Commitment towards contribution of fund expenses - 994,379 - 995 Financial assets available for					6,593,400
Financial liabilities Murabaha payable			903,083	0,393,400	7,497,083
Murabaha payable - 1,558,317 - 1,5 Accounts payable and other liabilities 2,996,692 3,987,271 958,607 7,9 2,996,692 5,545,588 958,607 9,5 Commitments Commitment towards contribution of fund expenses - 994,379 - 99 Financial assets available for - 994,379 - 99	2015	31 December 2015			
Accounts payable and other liabilities 2,996,692 3,987,271 958,607 7,90 2,996,692 5,545,588 958,607 9,50 Commitments Commitment towards contribution of fund expenses - 994,379 - 90 Financial assets available for	ties	ancial liabilities			
liabilities			1,558,317	-	1,558,317
Commitments Commitment towards contribution of fund expenses - 994,379 - 99 Financial assets available for			3,987,271	958,607	7,942,570
Commitment towards contribution of fund expenses - 994,379 - 99 Financial assets available for	2,996,692		5,545,588	958,607	9,500,887
Financial assets available for		nmitment towards			
	-	enses	994,379	-	994,379
			004 270	6,480,000	6,480,000 7,474,379

Operational risk

Operational risk is the risk of loss arising from inadequate or failed internal processes, human error, systems failure or from external events. The Group has a set of policies and procedures, which are applied to identify, assess and supervise operational risk. The Group's management ensures compliance with policies and procedures and monitors operational risk as part of overall risk management.

THE ENERGY HOUSE HOLDING COMPANY K.S.C.P. AND SUBSIDIARIES

Notes to the consolidated financial statements

for the year ended 31 December 2016

25. Fair values

Valuation techniques and assumptions applied for the purposes of measuring fair value

The fair value of financial instruments traded in active markets (such as trading and available for sale securities) is based on quoted market prices at the financial position date. The quoted market price used for financial assets held by the Group is the current bid price.

The investment in an unquoted fund is carried at net asset value provided by the fund manager.

The fair value of investment property is determined based on the valuation performed as at 31 December 2016 by accredited independent valuator who is the industry specialists in valuing this type of investment property.

Fair value measurements recognised in the consolidated statement of financial position

The table below analyses the assets carried at fair value. The different levels have been defined as follows:

- Level 1 fair value measurements are those derived from quoted prices (unadjusted) in active markets for identical assets or liabilities;
- Level 2 fair value measurements are those derived from inputs other than quoted prices
 included within Level 1 that are observable for the asset or liability, either directly (i.e. as
 prices) or indirectly (i.e. derived from prices); and
- Level 3 fair value measurements are those derived from valuation techniques that include inputs for the asset or liability that are not based on observable market data (unobservable inputs).

31 December 2016	Level 1 KD	Level 2 KD	Total fair Value KD
Financial assets at fair value through profit or loss:			
Investment in an unquoted fund	=0	7,964,538	7,964,538
Financial assets available for sale:			
Quoted equity securities	346,212	-	346,212
Investment property	-	3,736,749	3,736,749
	346,212	11,701,287	12,047,499





CONSOLIDATED FINANCIAL STATEMENTS

THE ENERGY HOUSE HOLDING COMPANY K.S.C.P. AND SUBSIDIARIES

Notes to the consolidated financial statements

for the year ended 31 December 2016

25. Fair values (continued)

31 December 2015	Level 1 KD	Level 2 KD	Total fair value KD
Financial assets at fair value through profit or loss:			
Investment in an unquoted fund	-	6,783,834	6,783,834
Financial assets available for sale:			
Quoted equity securities	328,561	-	328,561
Investment property		5,652,030	5,652,030
	328,561	12,435,864	12,764,425
	E. Eller	200 200 200 200 200	

There were no transfers between levels during the years ended 31 December 2016 and 31 December 2015.

26. Capital management

The primary objective of the Company's capital management is to ensure that it maintains a strong credit rating and healthy capital ratios to support its business and maximise shareholder value. The Company manages its capital structure and makes adjustments to it in light of changes in economic conditions. To maintain or adjust the capital structure, the Company may return capital to shareholders or issue new shares.

In order to determine or adjust the capital structure, the Company monitors capital on the basis of gearing ratio. The ratio is calculated as net debt divided by total capital. Net debt is calculated as total liabilities less cash and bank balances. Total capital is calculated as equity as shown in the consolidated statement of financial position plus net debt.

The gearing ratios at the reporting date are as follows:

	2016 KD	2015 KD
Net debt	11,571,504	6,857,789
Equity attributable to shareholders of the Company	32,637,743	53,420,080
Gearing ratio	35.5%	12.8%

The Company is not subject to any minimum capital requirements other than the requirements of the Companies Law No. 1 of 2016 and its Executive Regulations.